

SIGN IN SHEET

FMP Study Group

Administrator

- President Thuy Nguyen
- **Bret Watson**
- Elias Regalado
- Kurt Hueg

Classified Staff

- Asha Jossis
- Christina Moore
- Elaine Kuo

Faculty

- Jeff Bissell
- Kerri Ryer
- Sam Connell

Students

- Priya Vasu
- Abhi Muhar
- Adam Loo

FMP Task Force Volunteers

Admin. Services

- Carmen Ponce
- Julie Ceballos
- Simon Pennington
- Veronica Casas

Student Services

- Alexis Donato
- Jessica Alarcon

Instruction

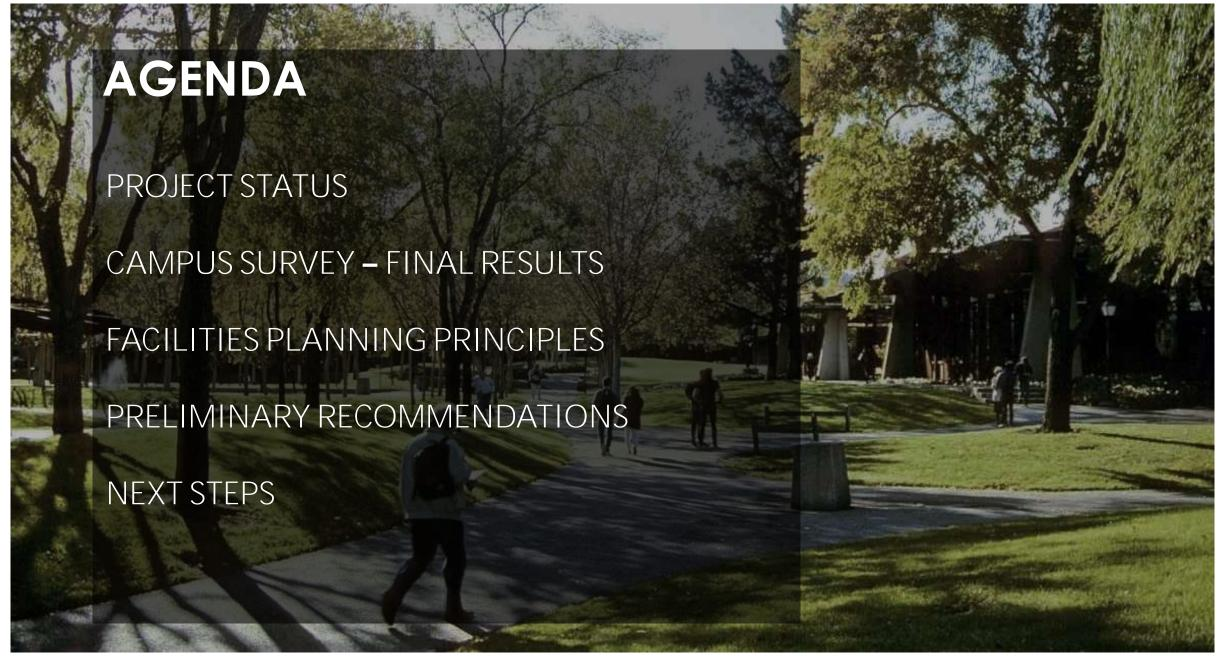
- Cara Miyasaki
- Gay Krause
- **Bob Cormia**
- Teresa Ong
- Valerie Fong

Affinity Groups

- Al Guzman
- April Henderson
- Lisa Hills

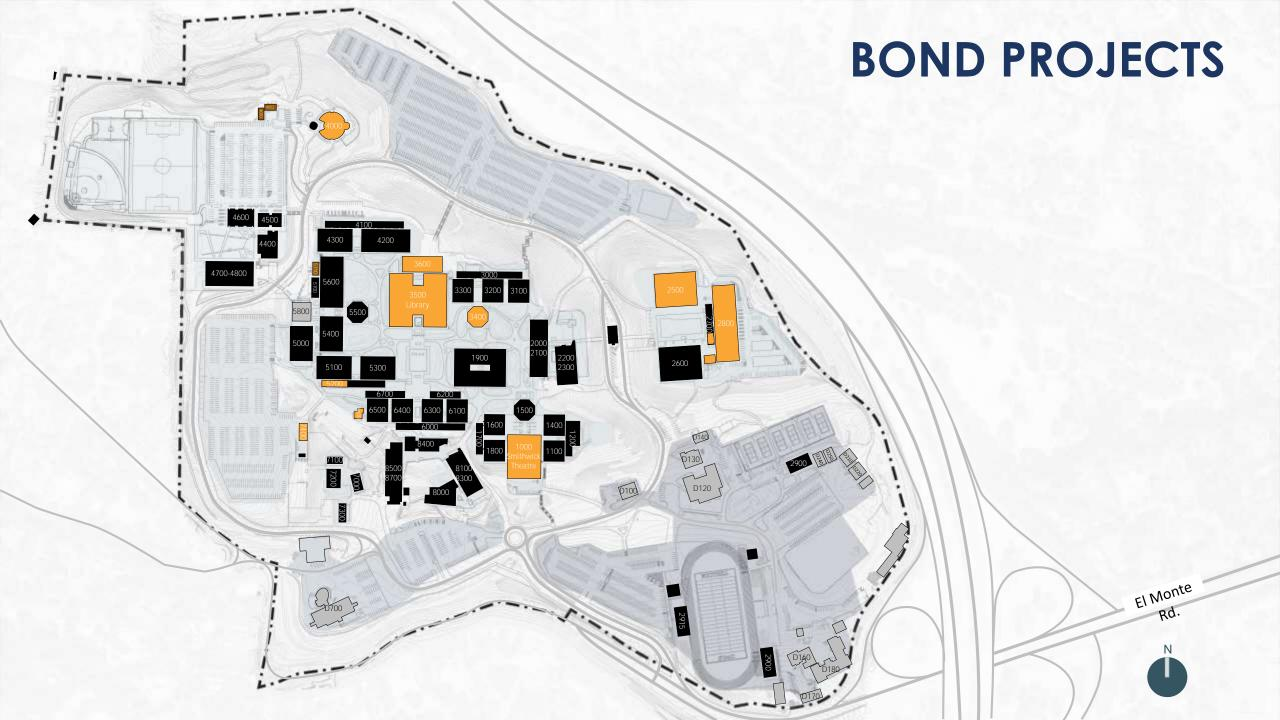
Design Team

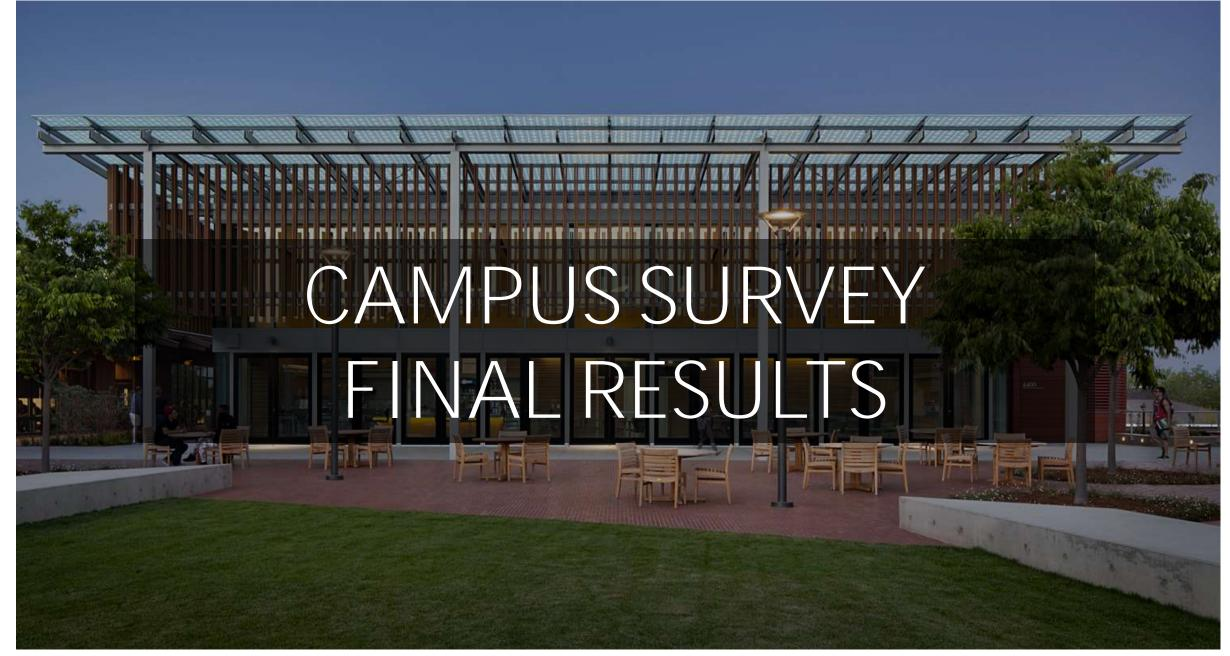
- **Deb Shepley**
- **Gray Dougherty**
- Jessica Rothschild
- Farrokh Rostami Kia
- Keely Vedanayagam



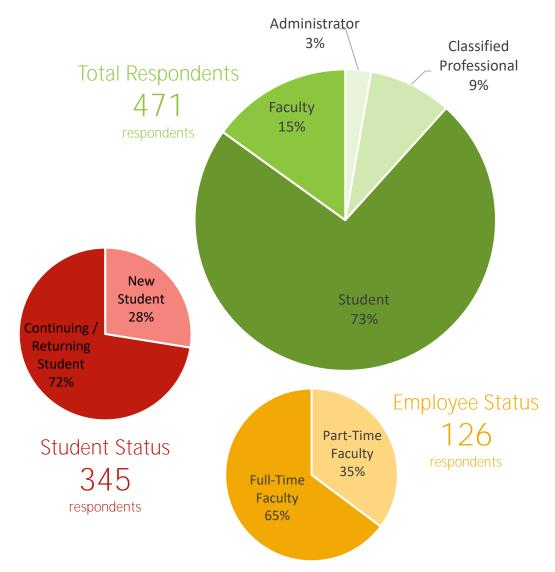
PROJECT TIMELINE

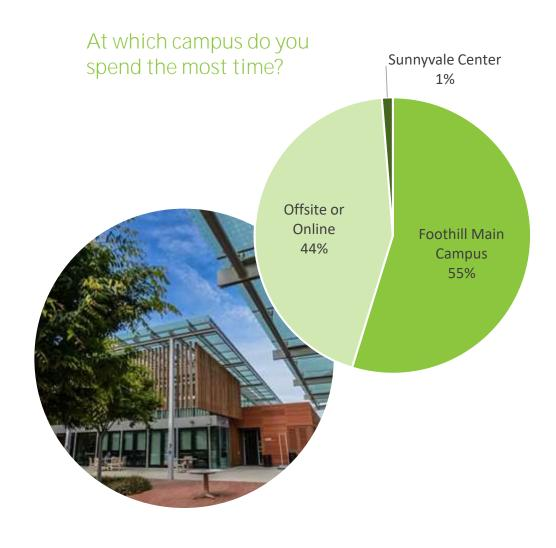
	20)20																202	21																	
	AL	JG		SEP			00	OCT			NOV			DEC				JAN			FI	FEB			MAR				Д	APR			MAY			
	3	10	17 2	24 7	14	21 28	5	12	19	26	2	9 16	6 23	30	7 14	21	28	4	11 1	8 2	5 1	8	15	22	1	8	15	22 2	29	5 12	19	26	3	10 1	17 23	30
1 PREPARE																																				
																			1	F														#	\mp	Ŧ
2 ANALYZE																																				
																			-	╬	-													+	+	+
3 FRAME																																				
																	_	+	╬	╬	+	+	+			_			+					+	+	+
4 EXPLORE																																				
																			4	Н									-							1
5 RECOMMEND																																				
																								1								T				
	AUG SEP			00	OCT				NOV			DEC			JAN		_	FEB			MAR				APR				MAY							
Foothill College																			_	_																\perp
Task Force Meetings (6): Fri 3:30-5:30							9			30		20	0		11				2	2			19													
Site Visit						25																														
Campus Online Survey																																				
Student Focus Groups (4)																																		\perp		\perp
Sustainability Workshop																				_																





SURVEY PARTICIPATION





SURVEY PARTICIPATION

The following analysis reflects the results of the Foothill College Engagement Survey with the following respondents.



STUDENTS (shown in red)



FACULTY, CLASSIFIED PROFESSIONALS, AND ADMINISTRATORS (shown in gold)



ENTIRE POPULATION
(shown in green)
This includes all students, faculty, classified professionals, and administrators

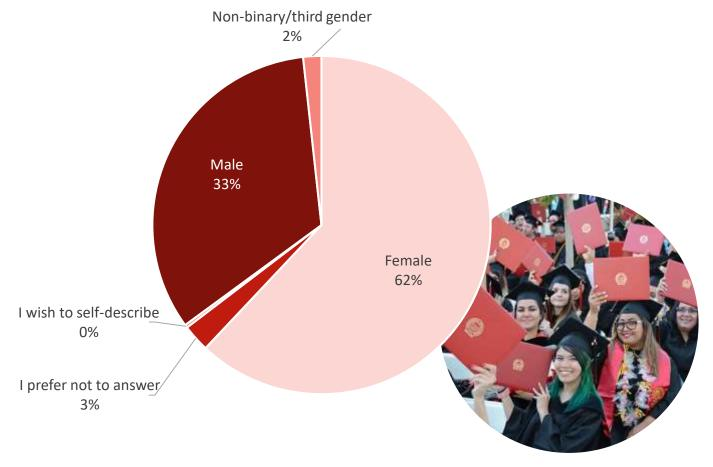


STUDENTS



STUDENT DEMOTRAPHICS

Which gender description do you identify with?



Do you identify as part of the LGBTQ Community?

19% said yes

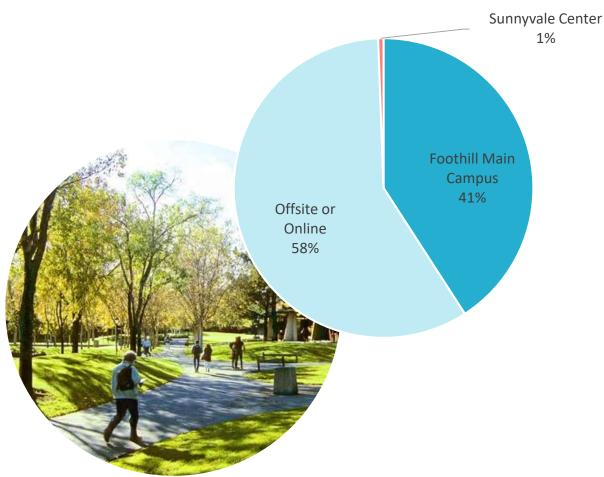
Are you currently a member of the military or a veteran?

6% said yes

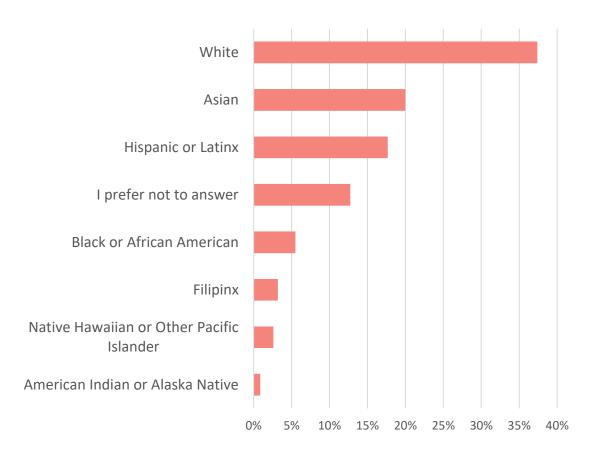


STUDENT CAMPUS AND RACE

At which campus do you spend the most time?



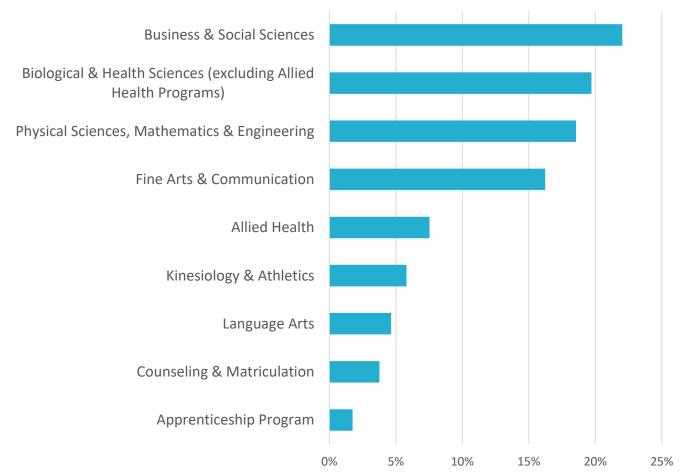
If you had to select only one grouping, which of the following best describes your race/ethnicity?



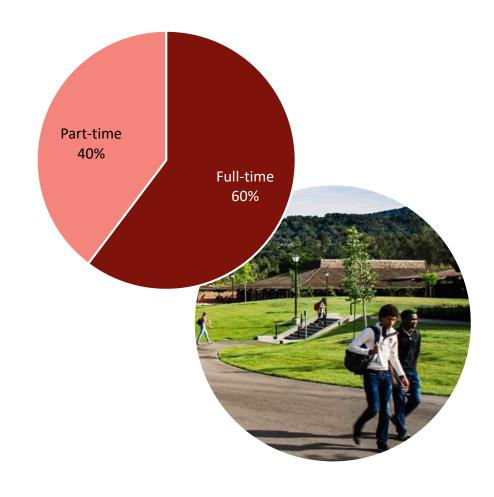


STUDENT DIVISION AND STATUS

Which Division most closely aligns with your major or program of study?



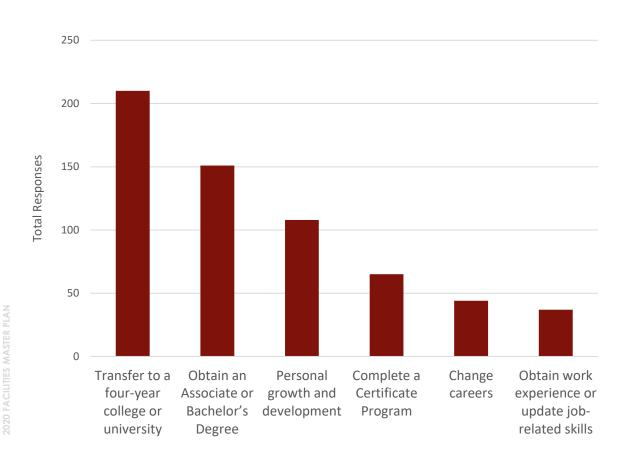
Which best describes your student status this term?



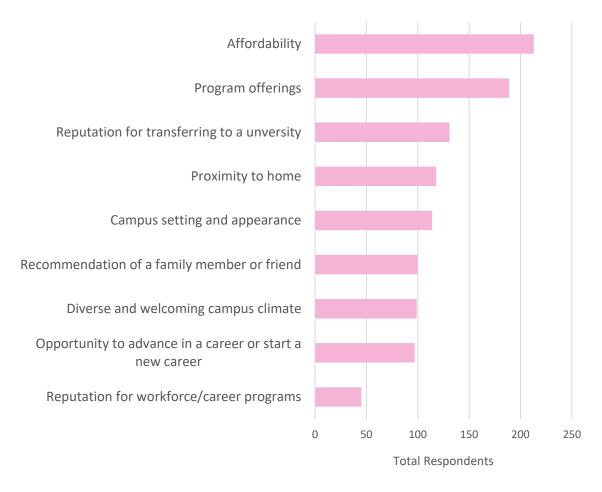


STUDENT GOALS AND CHOOSING FOOTHILL

Which of the following describes your educational goal(s) at Foothill College? (Choose all that apply)



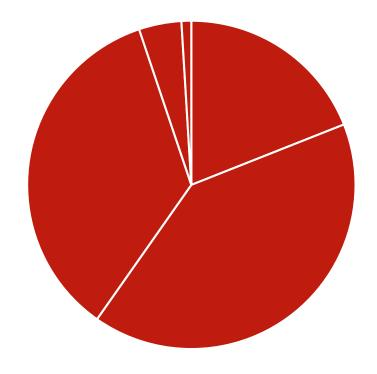
Why did you choose Foothill College? (Choose all that apply)





HOW TO READ THE FOLLOWING SLIDES

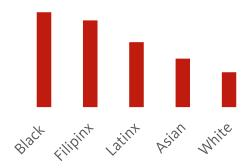
Total Student Population Response



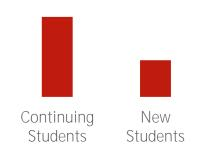
By Division

Key takeaways, broken out by department

By Race / Ethnicity



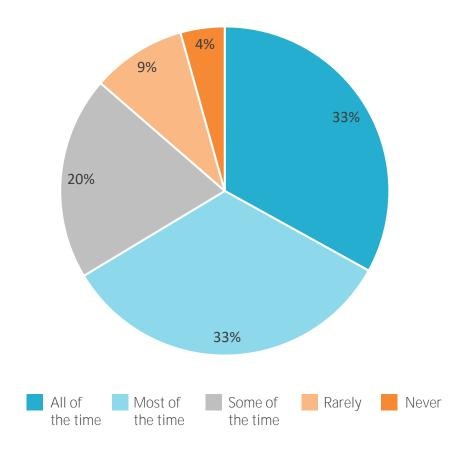
By Student Status or Role



By Gender or Sexual Orientation

Key takeaways, broken out by gender

I feel a sense of belonging at Foothill College.



By Division

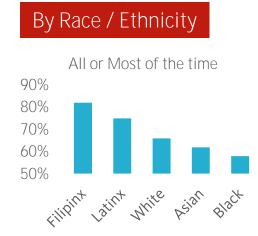
Most sense of belonging:

Fine Arts & Communication

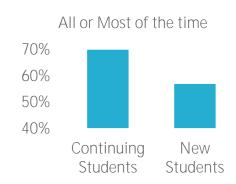
Biological & Health Sciences (excluding Allied Health Programs)

Least sense of belonging:

Kinesiology & Athletics



By Student Role



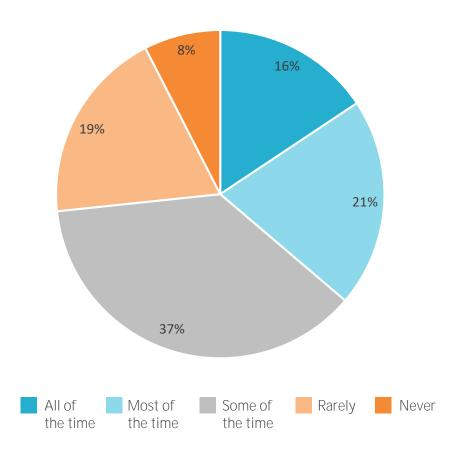
By Sexual Orientation

LGBTQ students are 13% less likely to feel a sense of belonging, compared to students who are not part of this community.



STUDENT CONNECTION TO OTHER STUDENTS

I feel connected to other students.



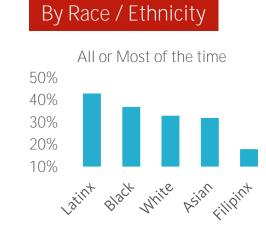
By Division

Most connected to other students:

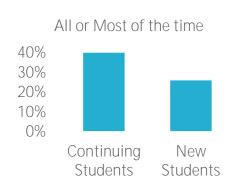
Allied Health

Least connected to other students:

Language Arts



By Student Role



By Gender / Sexual Orientation

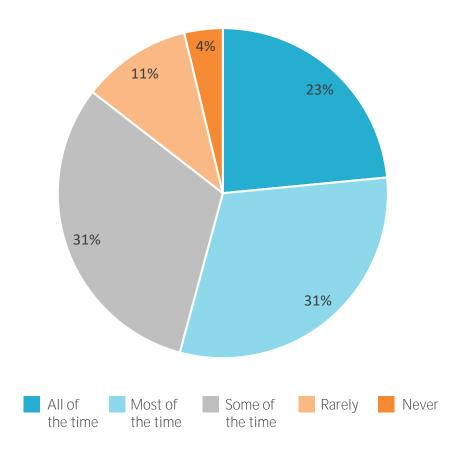
Females are 11% less likely to feel connected to other students, compared to males.

LGBTQ students are **20%** less likely to feel connected.



STUDENT CONNECTION TO FACULTY & STAFF

I feel connected to faculty and staff.



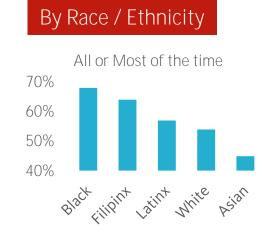
By Division

Most connected to faculty and staff:

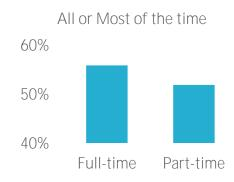
Counseling & Matriculation

Least connected to faculty and staff:

Kinesiology & Athletics



By Student Status

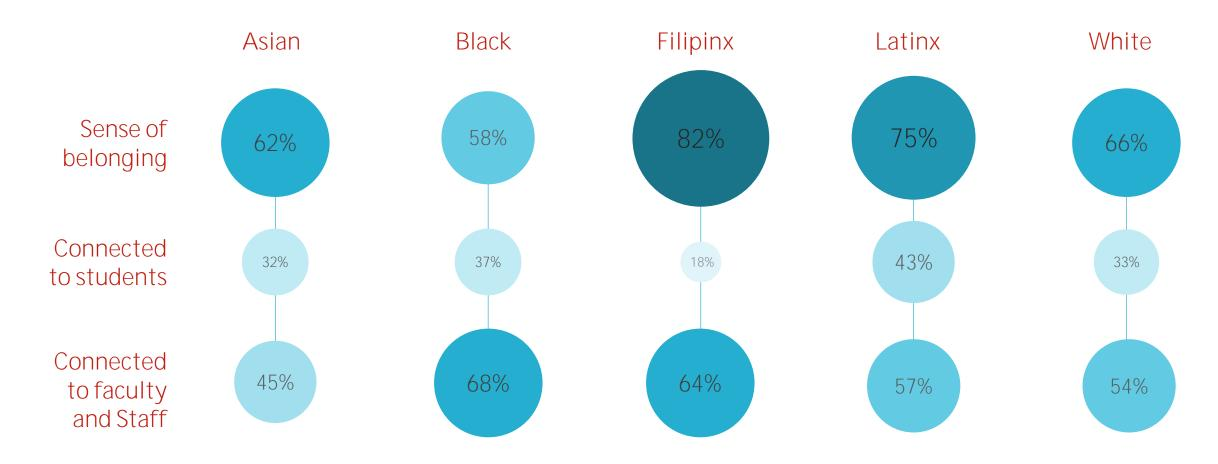


By Gender / Sexual Orientation

Females are 6% less likely to feel connected to faculty and staff, compared to males.

LGBTQ students are **22%** less likely to feel connected.

COMPARISON BY RACE/ETHNICITY



The following groups are not shown: American Indian or Alaska Native (due to small sample size), Native Hawaiian or Other Pacific Islander (due to small sample size), students who prefer not to answer, students of two or more races/ethnicity groups

Least

ON BY RACE/ETHNIC

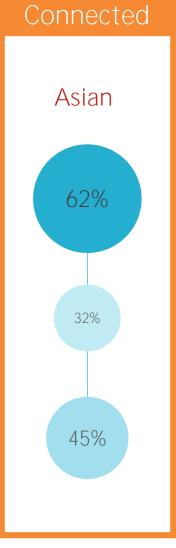
Filipinx

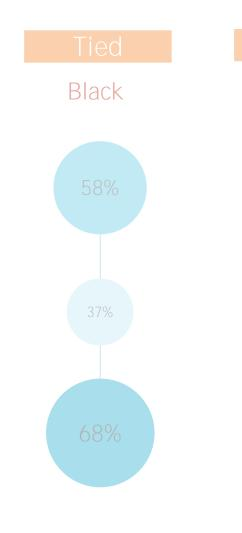
Most Connected

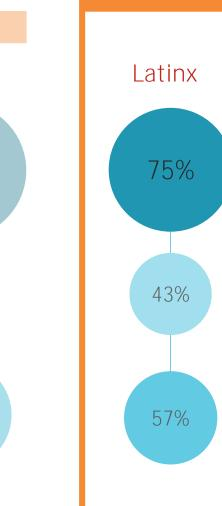


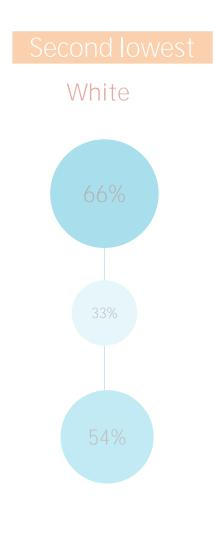
Connected to students

Connected to faculty and Staff









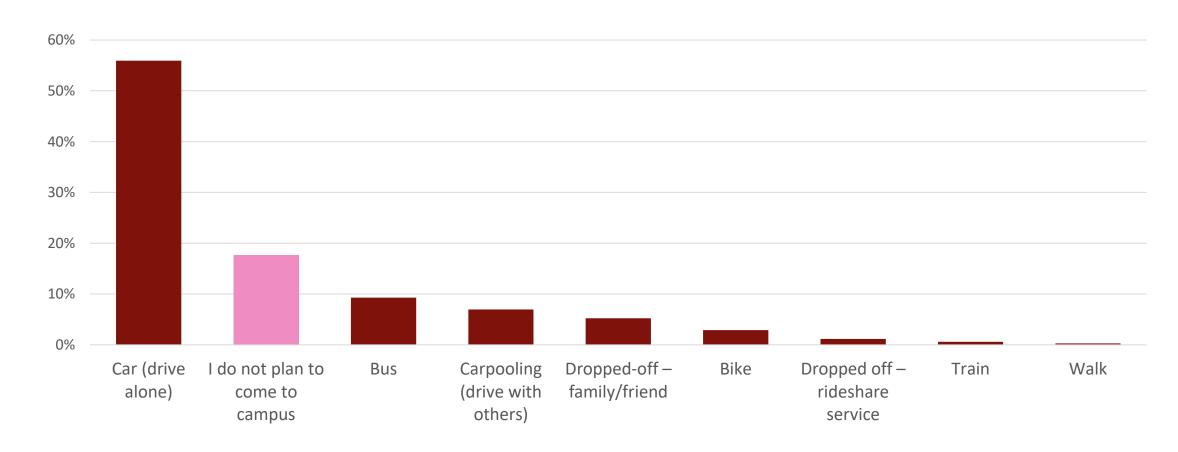
The following groups are not shown: American Indian or Alaska Native (due to small sample size), Native Hawaiian or Other Pacific Islander (due to small sample size), students who prefer not to answer, students of two or more races/ethnicity groups



STUDENT COMMUTE

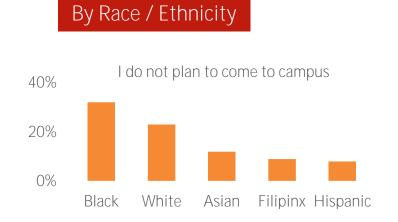
CONTINUING / RETURNING STUDENTS: When the campus re-opens, how do you plan to commute to and from campus? NEW STUDENTS: If you have never been to campus, how do you anticipate getting there?

(If you plan to use multiple modes of transport, please choose your predominant mode.)



STUDENTS WHO DON'T PLAN TO COME TO CAMPUS

Students who do not plan to come to campus after campus reopens

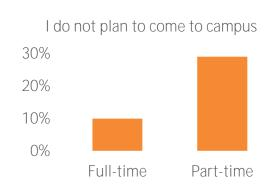


By Department

Highest percentage of students who plan to return to campus: Kinesiology & Athletics

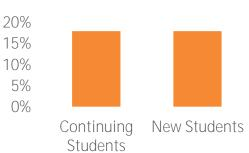
Lowest percentage of students who plan to return to campus: Counseling & Matriculation

By Student Status



By Student Role





By Gender / Sexual Orientation

Males and Females are both equally likely to return to campus.

LGBTQ Students are equally likely to return to campus, compared to non-LGBTQ students.

STUDENT TIME ON CAMPUS

CONTINUING / RETURNING STUDENTS: When you return to campus, how do you expect to spend time on campus outside of class? NEW STUDENTS: When the campus re-opens, how would you expect to spend time on campus outside of class?

Quiet individual study

Meet with someone in Student Services (such as Counseling, Financial Aid, DSPS, etc.)

Group study and collaboration

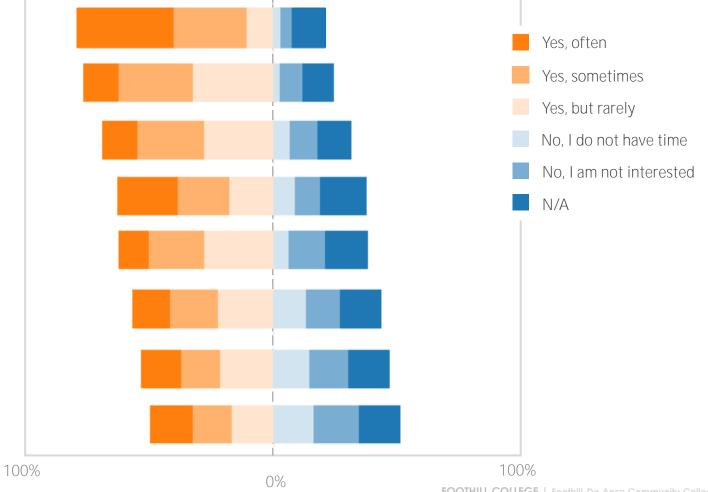
Socialize with friends

Meet with a tutor

Attend or participate in cultural events, performances, concerts and sports

Train and exercise: gym facilities, athletic fields and courts

Participate in student activities or clubs





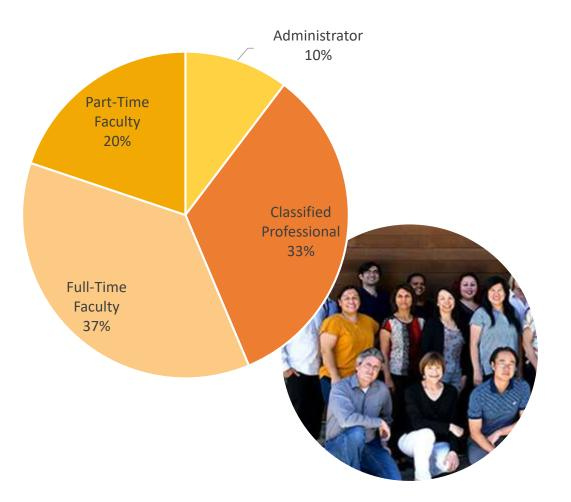
FACULTY, CLASSIFIED PROFESSIONALS, & ADMINISTRATORS



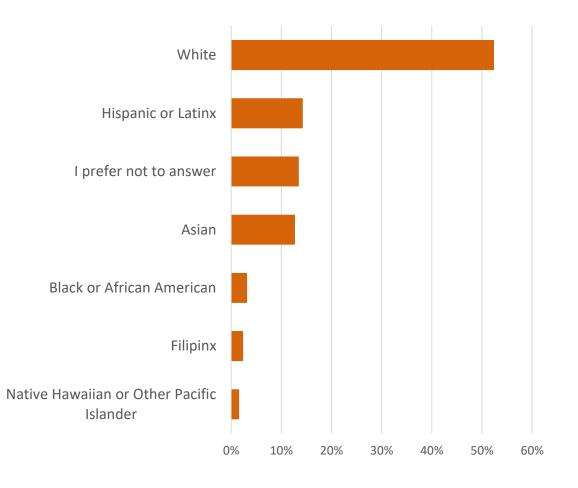


EMPLOYEE ROLE AND RACE/ETHNICITY

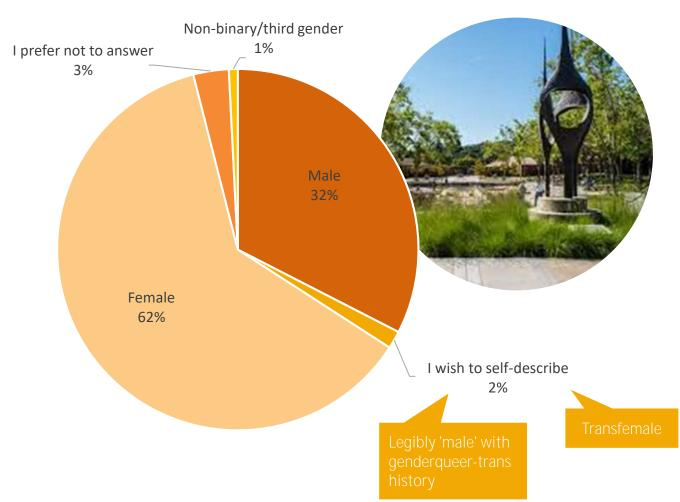
Which best describes your role at Foothill College?



If you had to select only one grouping, which of the following best describes your race/ethnicity?



Which gender description do you identify with?



Do you identify as part of the LGBTQ Community?

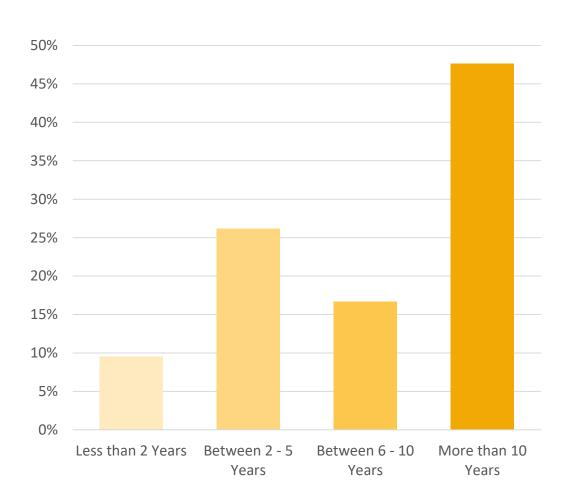
19% said yes

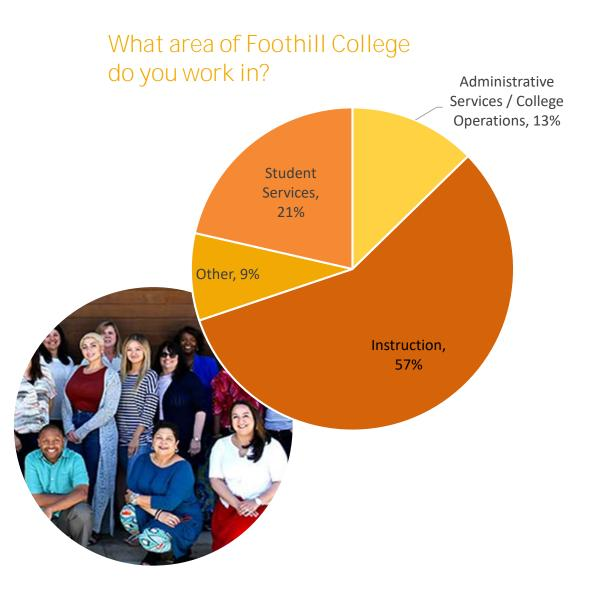
Are you currently a member of the military or a veteran?



EMPLOYEE DETAILS OF WORK

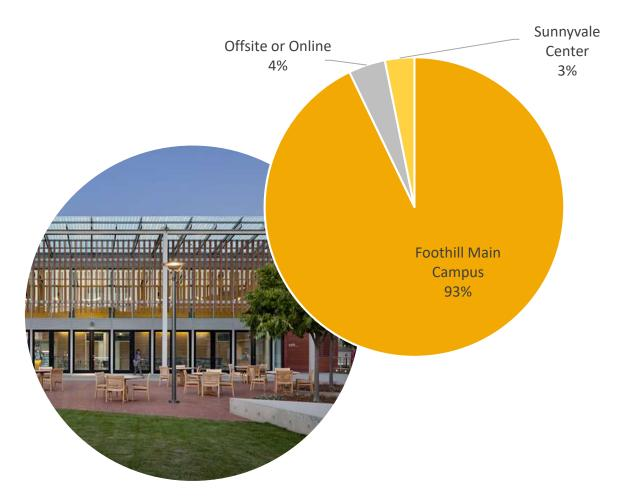
How long have you been working at Foothill College (exclude any years worked at De Anza and/or Central Services)?



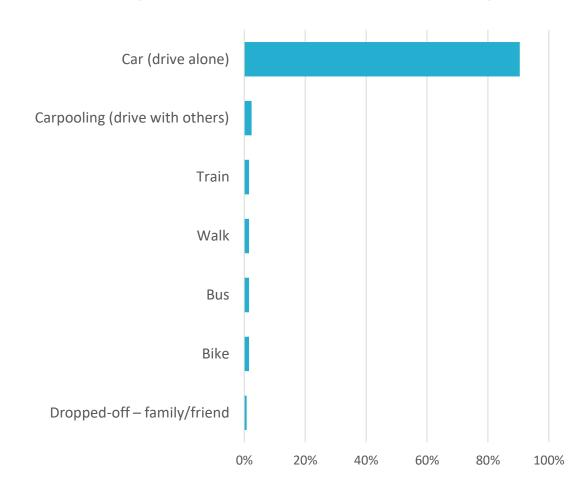


EMPLOYEE CAMPUS AND COMMUTE

At which campus do you spend the most time?



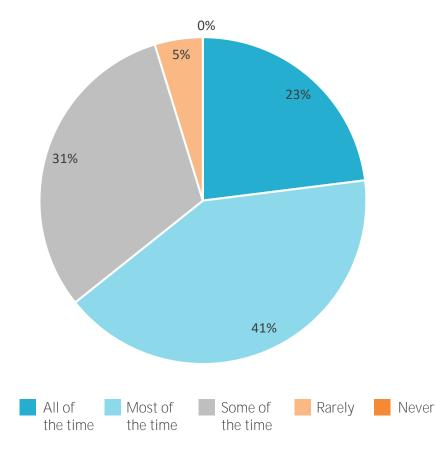
When the campus re-opens, how do you plan to commute to and from campus?



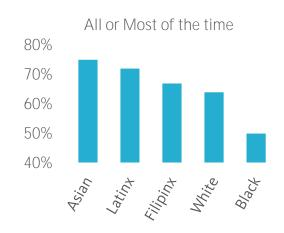


EMPLOYEE SENSE OF BELONGING

I feel a sense of belonging at Foothill College



By Race / Ethnicity



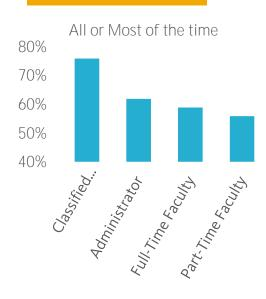
By Length of Employment

Most sense of belonging: Worked at Foothill 0-5 years

Least sense of belonging:

Worked at Foothill 6 years or more

By Employee Role

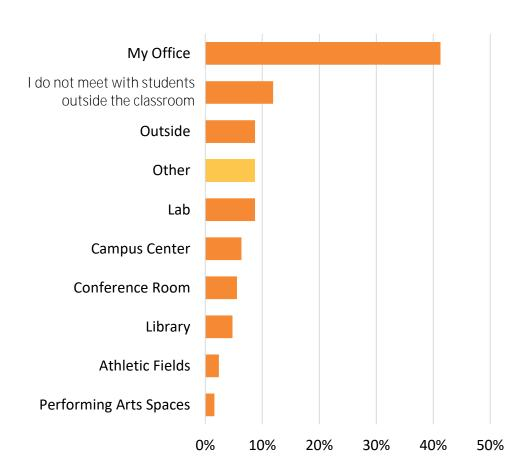


By Gender / Sexual Orientation

Females are 10% less likely to feel a sense of belonging, compared to males. LGBTQ employees are 6% less likely to feel a sense of belonging.

EMPLOYEES MEETING WITH STUDENTS

Where on campus do you typically meet students outside the classroom?



By Sexual Orientation

LGBTQ employees are
2 times more likely to
not meet with students
outside the classroom at
all. When they do,
they're more likely to
meet outside.





EMPLOYEES MEETING WITH STUDENTS

Where on campus do you typically meet students outside the classroom?

Multiple responses

Single response



Common area for the Financial Aid and A&R 8100 building

STEM Center



Outreach meets with students everywhere. All of those locations. Plus online spaces, like Zoom.

Krause Center for Innovation

Building 4200





ENTIRE POPULATION





CAMPUS ACCESSIBILITY

Do you have a disability that impacts your mobility?

said yes

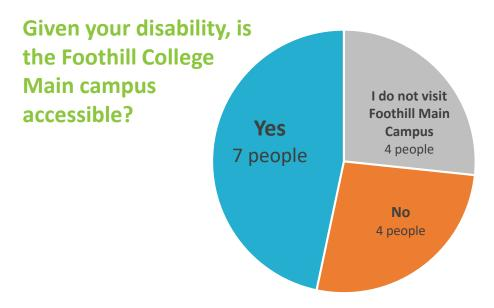
to answer

3.2%

2.5%

15 respondents

12 respondents



How could the Foothill Main campus be made more accessible?



Hard to find elevators.

More ramps and elevators, the stairs are a lot to handle for someone with arthritis

Some doors are very heavy to open.

More handicapped parking close to elevators

small golf carts for moving about the campus once one reaches the top that may have limits on where they will function once they reach the elevators so that they wouldn't be stolen, or a mini-rail route that rings the campus with carts every 5 minutes or so.

FOOTHILL COLLEGE FOCUS AREAS

Foothill College is developing a Facilities Master Plan for the next five years — this planning document will describe the college's current and future needs, to best suit students and faculty. In your opinion, what should Foothill College focus on?

> Infrastructure / technology (ex: heating, cooling, wifi, electrical)

> > Safety and security

Study Areas

Student Services areas

Affordable Housing

Food and retail (ex: Cafeteria, bookstore)

Cultural spaces/centers*

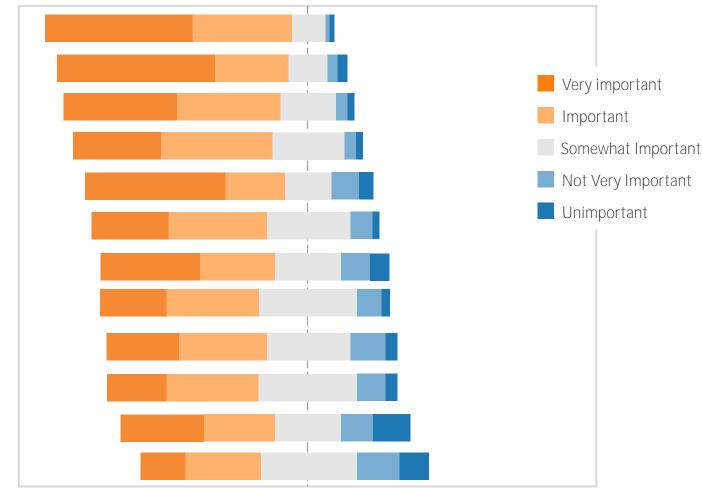
Student activities and club space

Informal gathering spaces

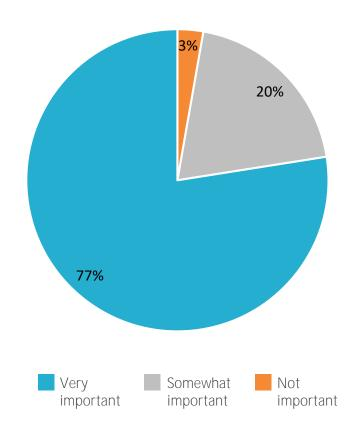
Campus art and performance spaces

Gender-neutral restrooms

Athletic facilities



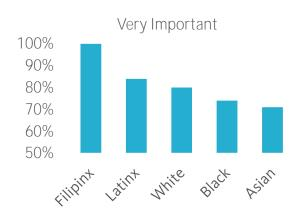
How important is sustainability in our buildings and spaces around campus?



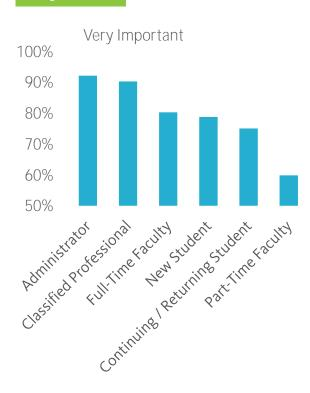
By Gender

Males are 6% less likely to consider sustainability a very important issue, as compared to females.

By Race / Ethnicity



By Role





FOOTHILL COLLEGE FOCUS AREAS

Is there anything else you think Foothill College should focus on with regard to the Facilities Master Plan? (You may skip this question if you have no further comments.)

134 responses





FOOTHILL COLLEGE FOCUS AREAS

Is there anything else you think Foothill College should focus on with regard to the Facilities Master Plan? (You may skip this question if you have no further comments.)



Availability of chargers for electric vehicles

I think that Foothill College should focus on the things that encourage students' academic success over all else.

Upgrading our broken down infrastructure in older outdated buildings and offices I think the focus should be on facilities and services that further equity and inclusivity for all students

New and more campus maps – I find the layout of the campus to be very confusing.

I am very happy to be a part of this super supportive and amazing Community College. But I just wanted to draw attention on the urgent need of affordable and safe housing for students, especially the international students

I REALLY enjoy the zoom classes. I would greatly appreciate more hybrid and blended learning.

Whatever we decide to prioritize, **let's make community building part** of it. We need spaces to gather.

FOOTHILL COLLEGE | Foothill-De Anza Community College District

202

FOOTHILL COLLEGE FOCUS AREAS

Is there anything else you think Foothill College should focus on with regard to the Facilities Master Plan? (You may skip this question if you have no further comments.)



Making the campus more ADA friendly (different from compliance

We need to reframe instructional (classroom) spaces to center active, collaborative learning.

Spaces where faculty and students can hang out in a casual environment with couches/sofas, tables, computers

Walking trail around the campus for Exercise and fresh air between classes. Dedicated outdoor study space to enjoy the beautiful campus and nature. Studying outdoors is my favorite part of Foothill.


More students may continue to study remotely and come to campus for socializing, clubs, events, or group study meeting spaces. make places and spaces that are inviting and Balancing the needs of students with those of faculty/staff

A centralized student services/ career center/ resource hub.

Utilizing resources
starting a sustainable
garden with the
unused land to support
our students and
community.



INTEGRATION 2016-2022 Educational Master Plan



Goal A

Equity

Goal B

Community

Goal C

Resources

2020 FACILITIES MASTER PL


PLANNING PRINCIPLES

Goals A + B

Equity + Community

- Create welcoming arrival experiences
- Provide safe and universally accessible connections
- Knit campus together
- Improve navigation and wayfinding
- Enhance collaboration across the campus

- Design campus from the student's perspective
- Improve access to student services
- Develop spaces to support connections
- Prioritize well being and promote physical activity





2020 FACILITIES MASTER PL

PLANNING PRINCIPLES


Goals C

Resources

- Leverage <u>all</u> resources
- Repurpose underutilized facilities
- Right size facilities to support needs
- Develop spaces to support both in person and online

- Develop flexible spaces to serve multiple uses
- Improve functional zoning + operational efficiencies
- Position FH to maximize state and local funding ops





PLANNING PRINCIPLES

Goals A + B

Equity + Community

- Create welcoming arrival experiences
- Provide safe and universally accessible connections
- Knit campus together
- Improve navigation and wayfinding
- Enhance collaboration across the campus

- Design campus from the student's perspective
- Improve access to student services
- Develop spaces to support connections
- Prioritize well being and promote physical activity

Goal C

Resources

- Leverage all resources
- Repurpose underutilized facilities
- Right size facilities to support needs
- Develop spaces to support both in person and online

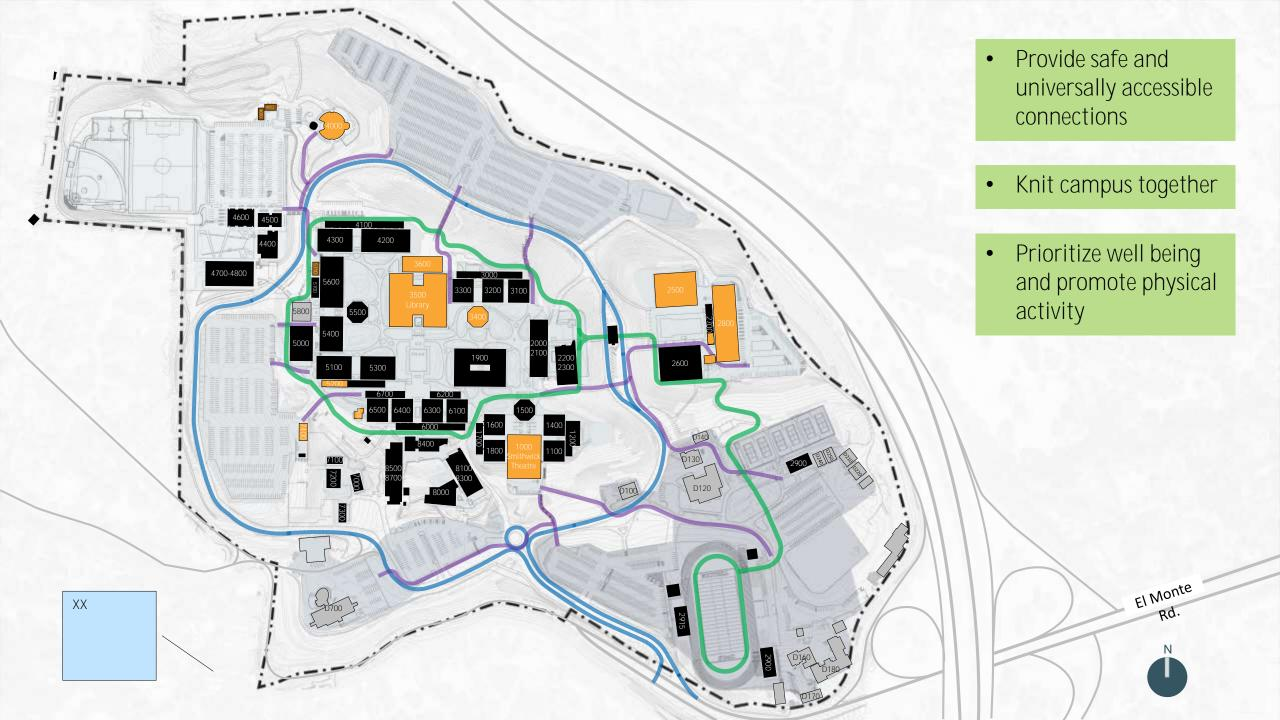
- Develop flexible spaces to serve multiple uses
- Improve functional zoning + operational efficiencies
- Position FH to maximize state and local funding ops

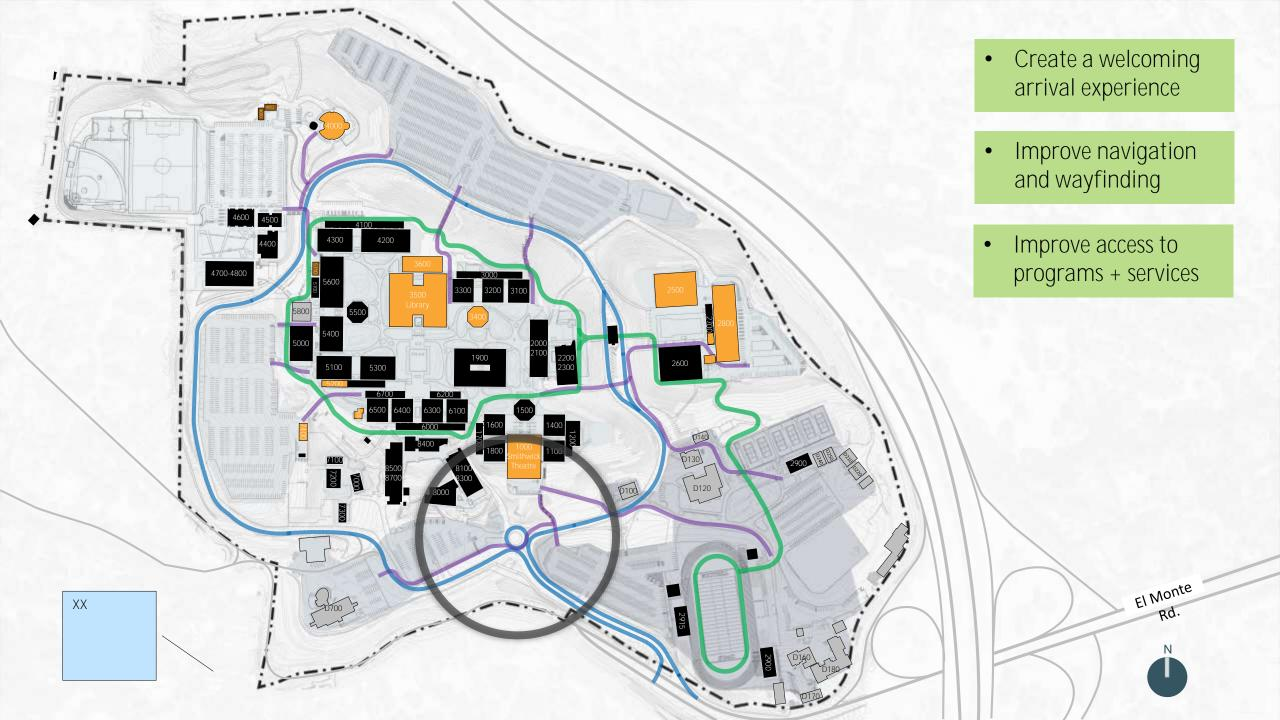




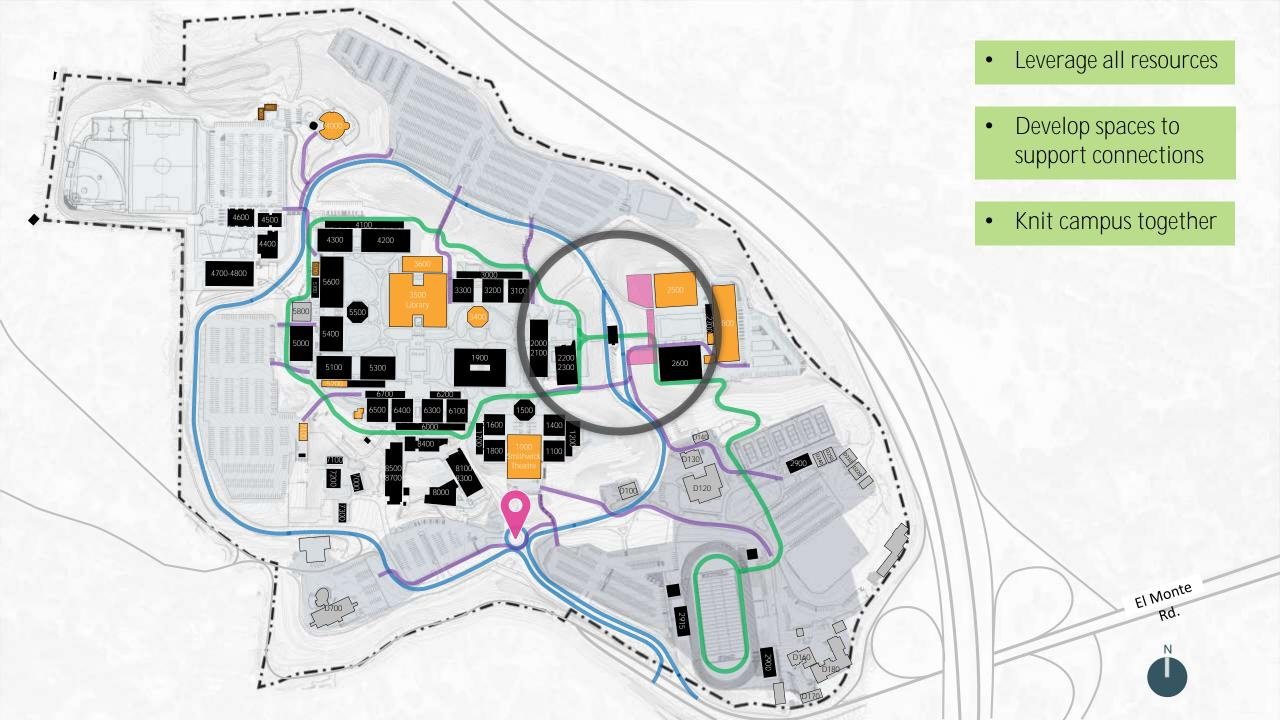


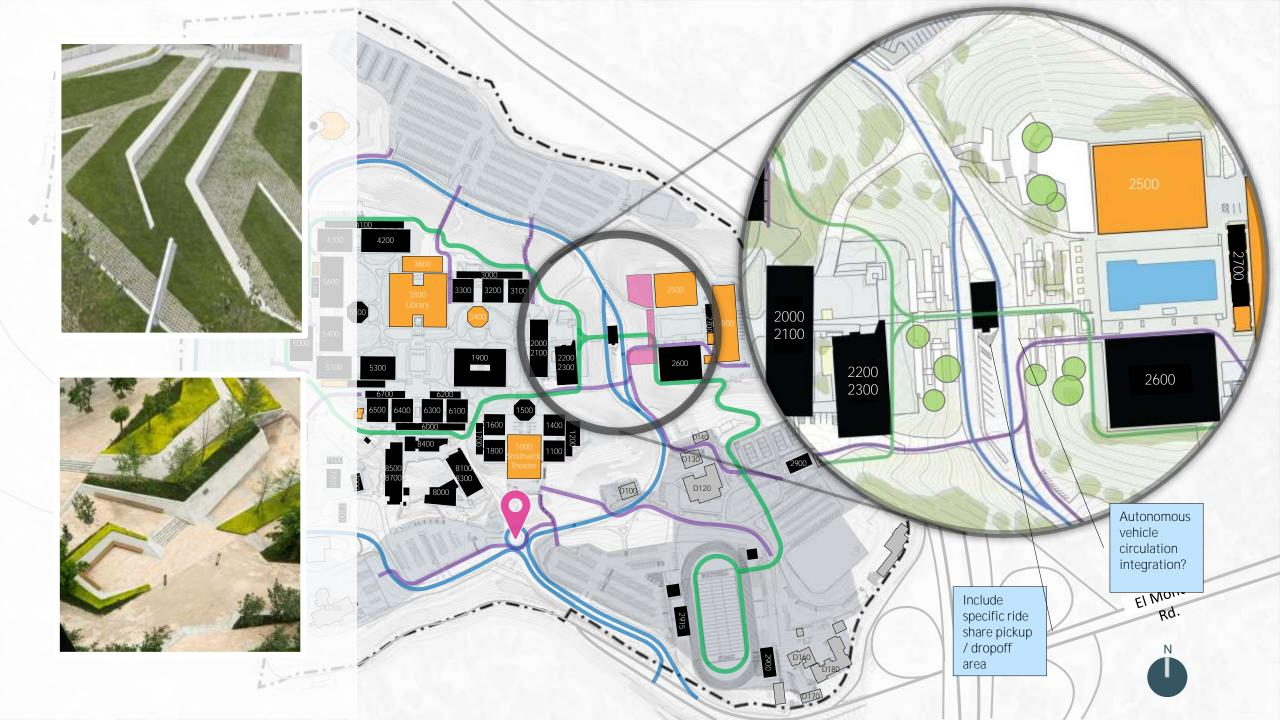


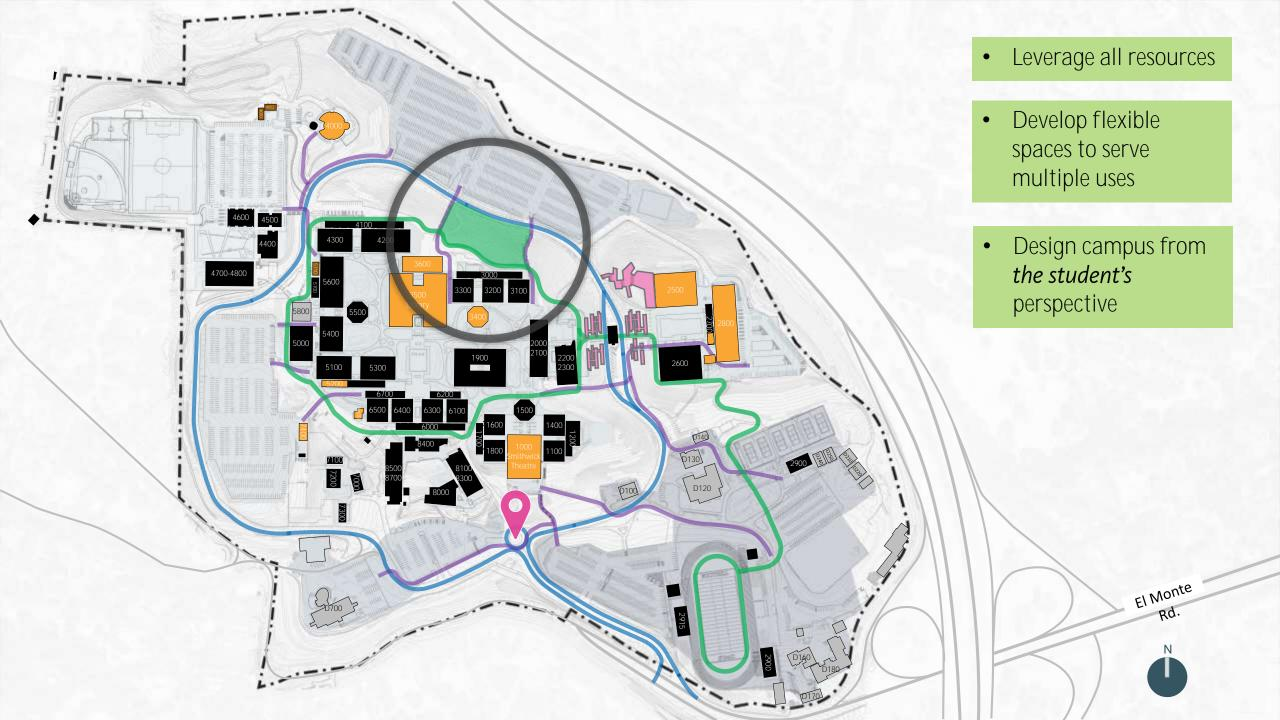




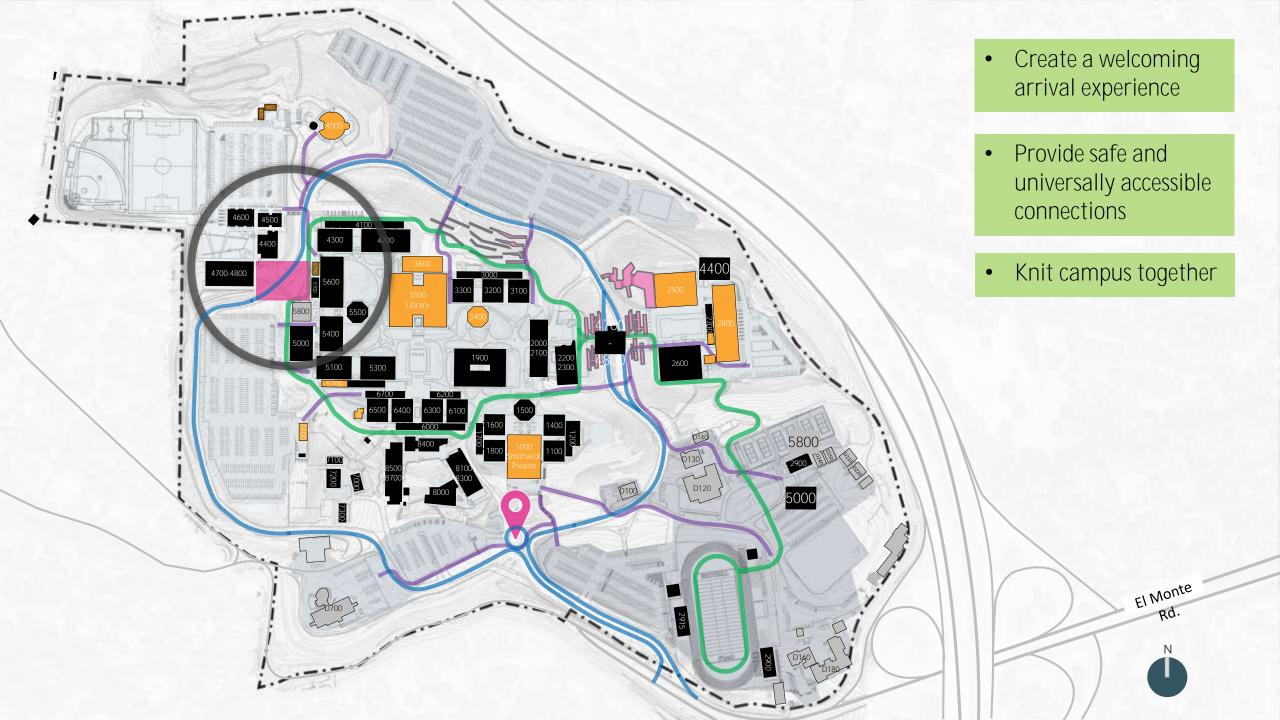


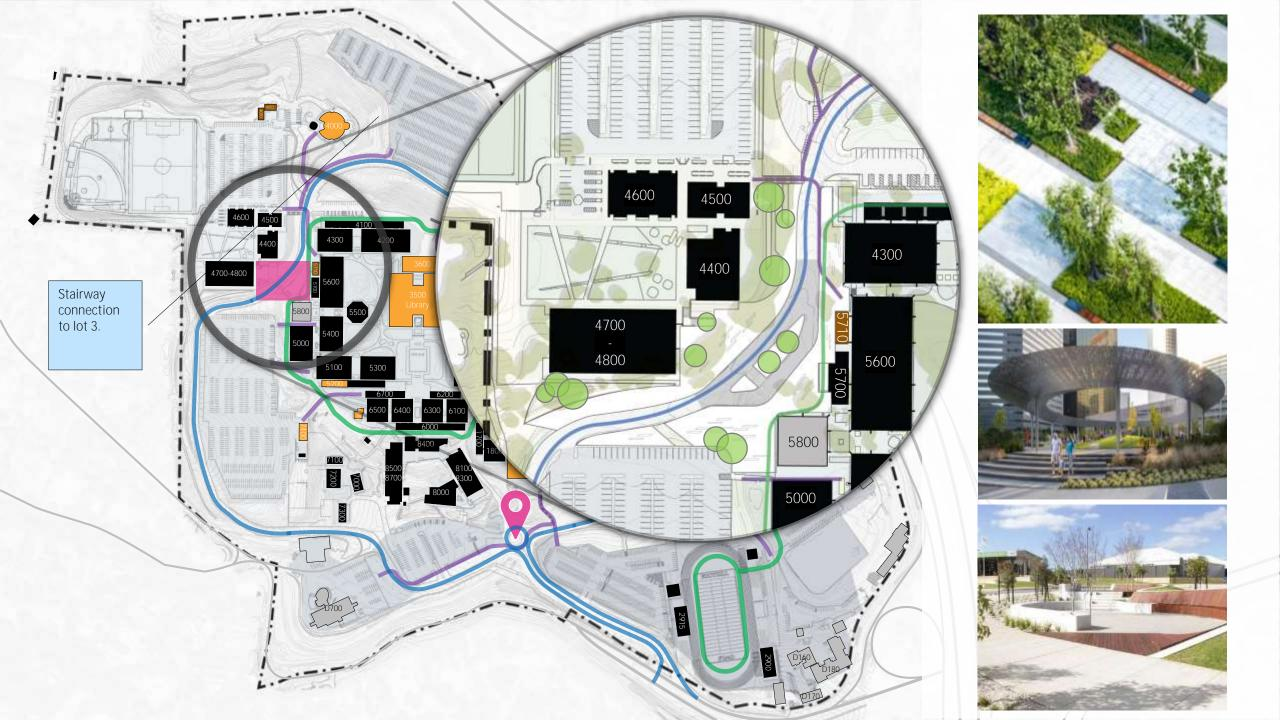


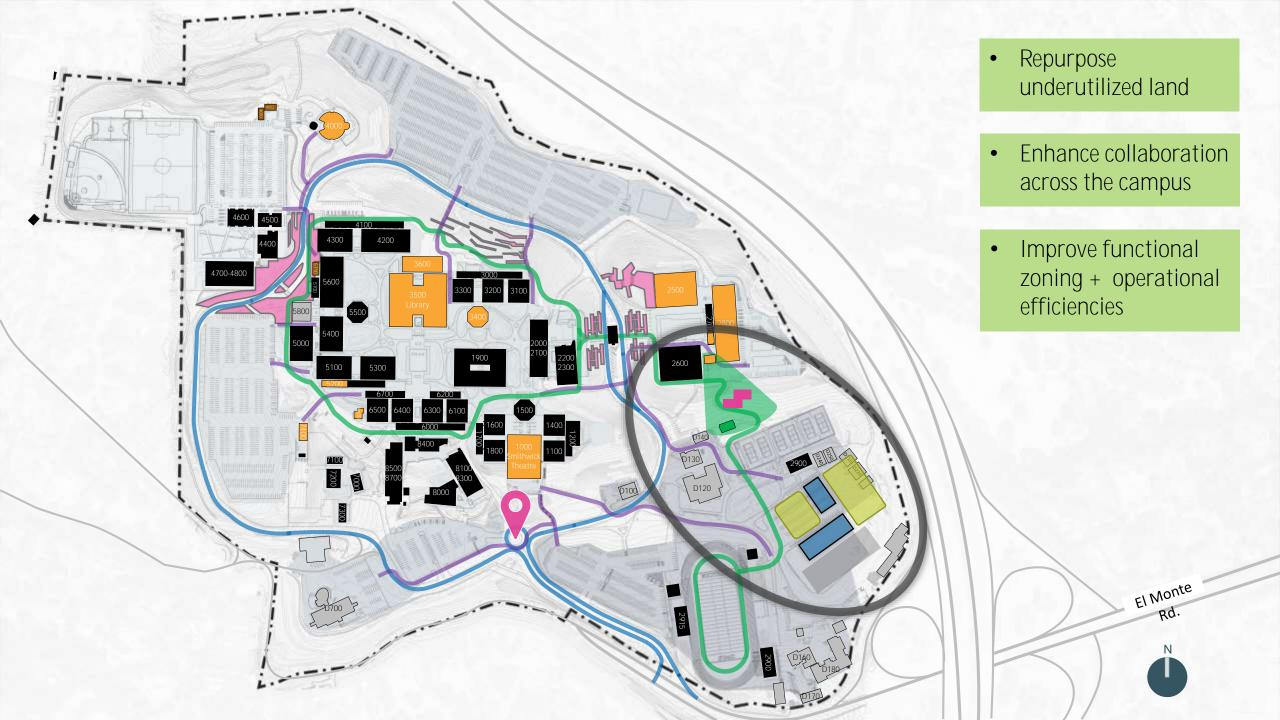


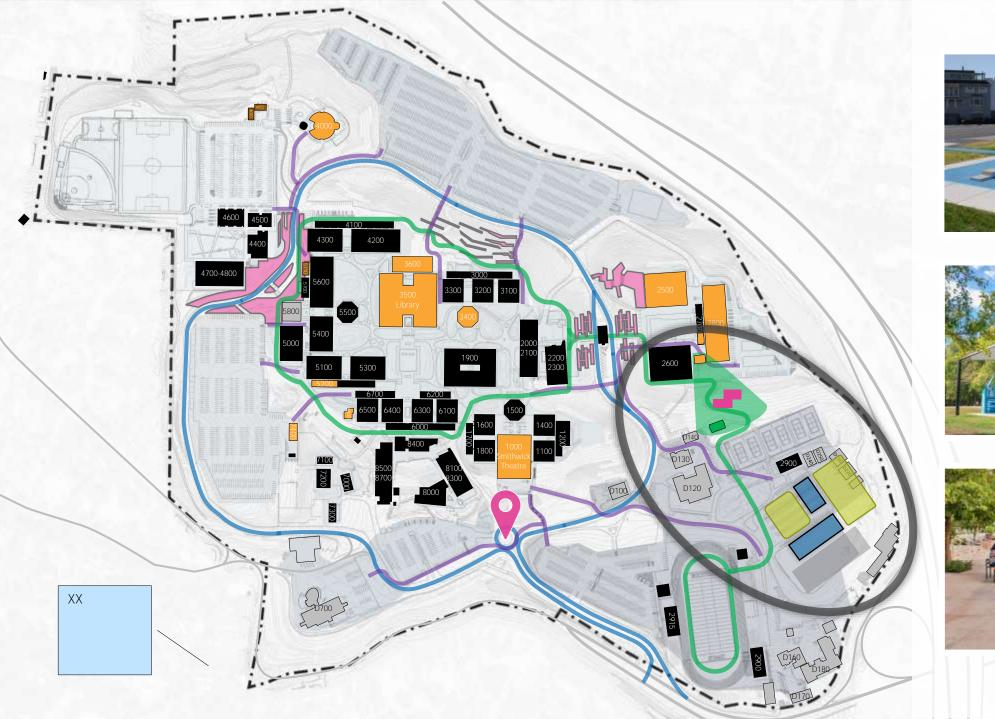








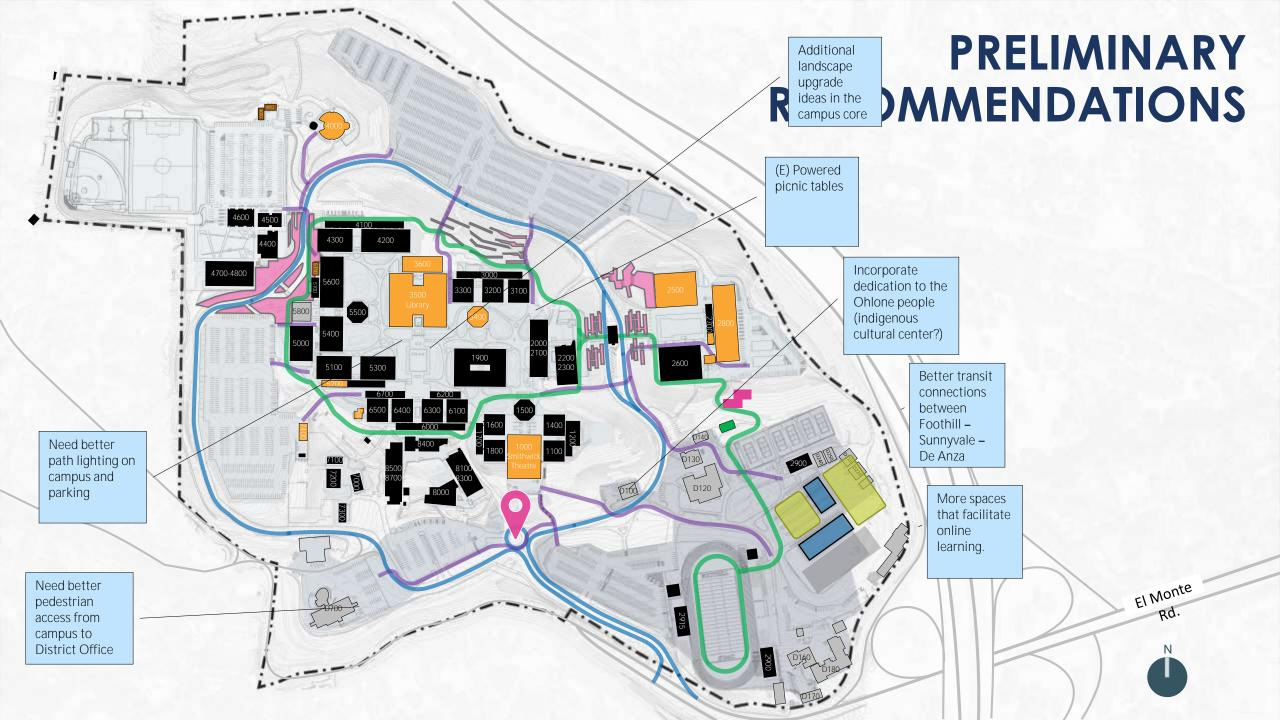


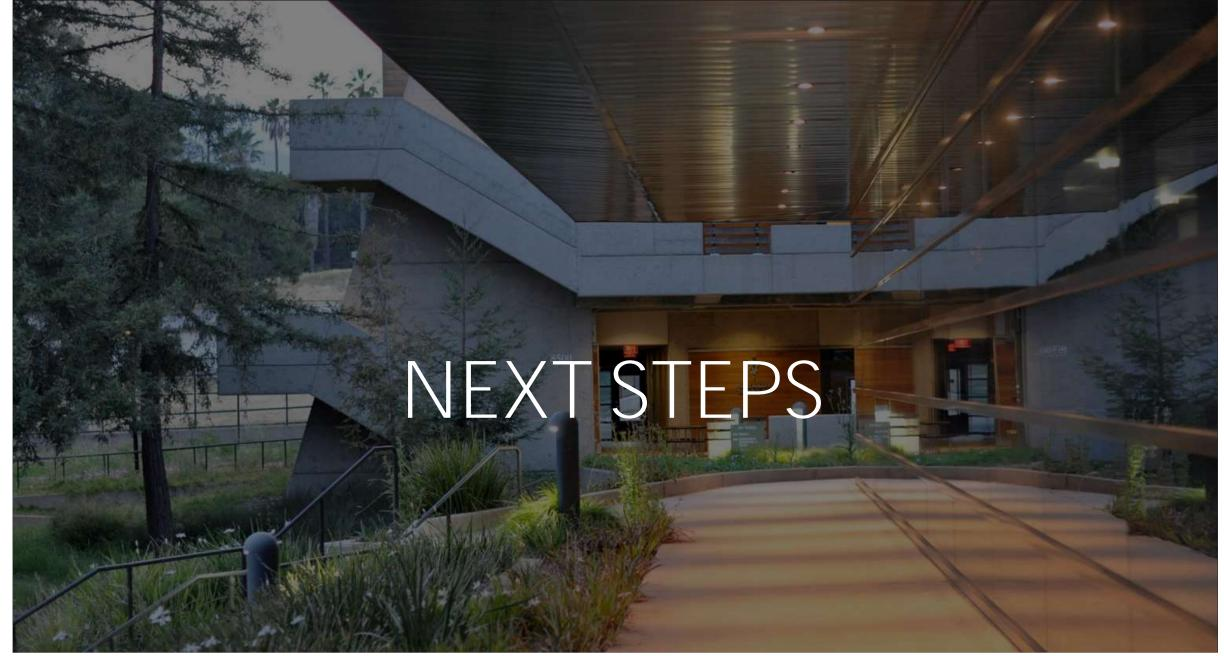












2020 FACILITIES MASTER PLAI

NEXT STEPS – TASK FORCE MEETING #6 2/19

- Student Focus Groups
- Sustainability Workshop

	20	2020 202														2021															
		AUG 3 10 17 24			SEP												JAN		FEB						APR		MAY				
1 DDCD A DC	3	10	17 24	7 1	4 21	28	5	12 1	19 26	2	9	16	23	30	7 1	4 21	28	4	11 '	18 25	5 1	8	15	22	1 8 1	5 22 2	5 12 19 2	26 3	3 10	17	23 30
1 PREPARE																							_					+	+		
2 ANALYZE																															
3 FRAME																							7					\top			
																												\pm			
4 EXPLORE																												\perp			
5 RECOMMEND																															
	Αl	JG		SEP			OC.	T		N	NOV			DEC				JAN			FEB			MAR			APR	N	MAY		
Foothill College																															
Task Force Meetings (6): Fri 3:30-5:30							9		30)		20			11				2	22			19								
Site Visit					25																										
Campus Online Survey																															
Student Focus Groups (4)																															
Sustainability Workshop																															