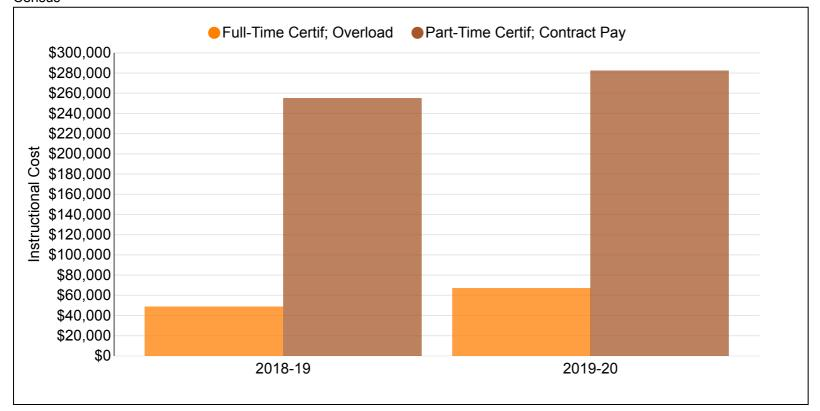
FACULTY POSITIONS 1320 COSTS – TWO YEAR OVERVIEW

PROGRAM	FT Overload PT Cost % of Total	1320 COSTS 2018-19	FT Overload PT Cost % of Total	1320 COSTS 2019-20
Anthropology	FT 16%	\$48,737	FT 19%	\$67,021
Antinopology	PT 84%	\$254,990	PT 81%	\$282,544
Total 1320 Costs		\$303,727		\$349,565
Art History	FT 17%	\$22,052	FT 0%	\$0
Art History	PT 83%	\$105,746	PT 100%	\$109,778
Total 1320 Costs		\$127,798		\$109,778
Camamannaisatiana	FT 26%	\$135,952	FT 17%	\$79,035
Communications	PT 74%	\$388,999	PT 83%	\$386,806
Total 1320 Costs		\$524,951		\$465,841
Counseling	FT 98%	\$85,180	FT 100%	\$73,474
Couriseiing	PT 2%	\$1,738	PT 0%	\$0
Total 1320 Costs		\$86,917		\$73,474
ESL	FT 31%	\$42,443	FT 22%	\$25,831
ESL	PT 69%	\$95,399	PT 78%	\$93,416
Total 1320 Costs		\$137,842		\$119,248
Horticulture	FT 22%	\$17,571	FT 10%	\$6,058
	PT 78%	\$62,273	PT 90%	\$54,485
Total 1320 Costs		\$79,844		\$60,543
Rad Tech	FT 27%	\$26,785	FT 45%	\$41,348
	PT 73%	\$73,282	PT 55%	\$49,553
Total 1320 Costs		\$100,068		\$90,901

Business & Social Sciences > Anthropology-FD

Limits: Class Status Closed-Limit Exceeded Open-Students May Register Assignment Type Full-Time Certif; Overload Part-Time Certif; Contract Pay Accounting Method Daily Census Independent Study Daily Independent Study Weekly Loaded/no apportionment Open Entry/Exit Positive Attendance Weekly Census



Limits: Class Status Closed-Limit Exceeded Open-Students May Register Assignment Type Full-Time Certif; Overload Part-Time Certif; Contract Pay Accounting Method Daily Census Independent Study Daily Independent Study Weekly Loaded/no apportionment Open Entry/Exit Positive Attendance Weekly Census

Instructional Cost

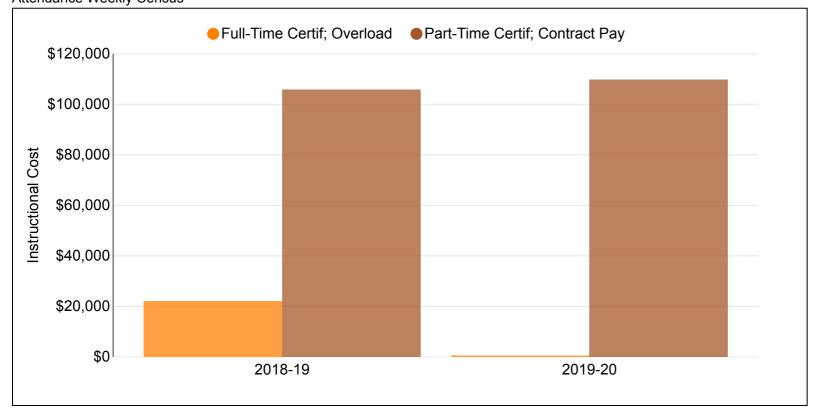
Assignment Type	2018-19	2019-20
Full-Time Certif; Overload	\$48,737	\$67,021
Part-Time Certif; Contract Pay	\$254,990	\$282,544
Total	\$303,727	\$349,565

Instructional Cost

Assignment Type	2018-19	2019-20
Full-Time Certif; Overload	16%	19%
Part-Time Certif; Contract Pay	84%	81%
Total	100%	100%

Please provide any feedback while we are developing this tool. Click here to provide feedback. (https://forms.gle/9SLhZYSvqr5TRxL56)

Limits: Class Status Closed-Limit Exceeded Open-Students May Register Assignment Type Full-Time Certif; Overload Part-Time Certif; Contract Pay Accounting Method Daily Census Independent Study Daily Independent Study Weekly Loaded/no apportionment Open Entry/Exit Positive Attendance Weekly Census



Limits: Class Status Closed-Limit Exceeded Open-Students May Register Assignment Type Full-Time Certif; Overload Part-Time Certif; Contract Pay Accounting Method Daily Census Independent Study Daily Independent Study Weekly Loaded/no apportionment Open Entry/Exit Positive Attendance Weekly Census

Instructional Cost

 Assignment Type
 2018-19
 2019-20

 Full-Time Certif; Overload
 \$22,052

 Part-Time Certif; Contract Pay
 \$105,746
 \$109,778

 Total
 \$127,798
 \$109,778

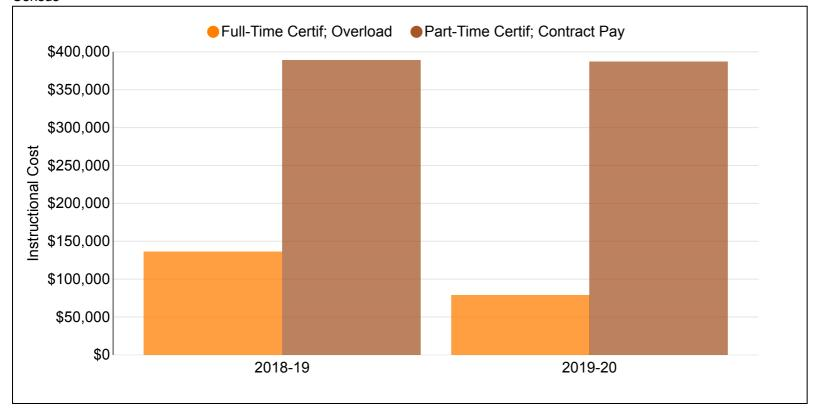
Instructional Cost

Assignment Type	2018-19	2019-20
Full-Time Certif; Overload	17%	
Part-Time Certif; Contract Pay	83%	100%
Total	100%	100%

Please provide any feedback while we are developing this tool. Click here to provide feedback. (https://forms.gle/9SLhZYSvqr5TRxL56)

Fine Arts & Communication > Communication Studies-FD

Limits: Class Status Closed-Limit Exceeded Open-Students May Register Assignment Type Full-Time Certif; Overload Part-Time Certif; Contract Pay Accounting Method Daily Census Independent Study Daily Independent Study Weekly Loaded/no apportionment Open Entry/Exit Positive Attendance Weekly Census



Limits: Class Status Closed-Limit Exceeded Open-Students May Register Assignment Type Full-Time Certif; Overload Part-Time Certif; Contract Pay Accounting Method Daily Census Independent Study Daily Independent Study Weekly Loaded/no apportionment Open Entry/Exit Positive Attendance Weekly Census

Instructional Cost

Assignment Type	2018-19	2019-20
Full-Time Certif; Overload	\$135,952	\$79,035
Part-Time Certif; Contract Pay	\$388,999	\$386,806
Total	\$524,951	\$465,841

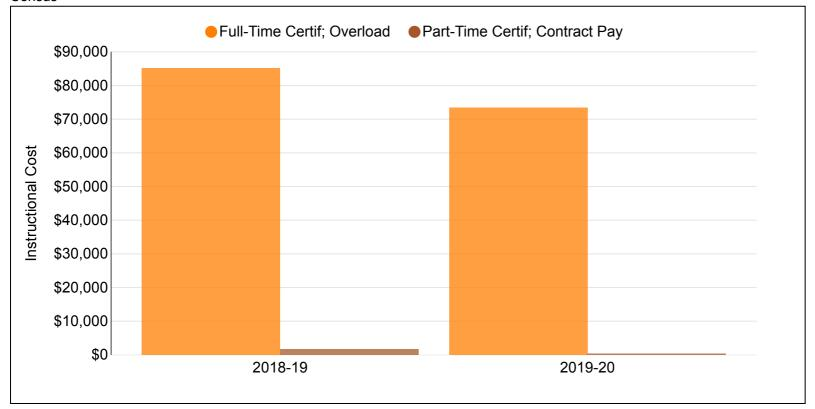
Instructional Cost

Assignment Type	2018-19	2019-20
Full-Time Certif; Overload	26%	17%
Part-Time Certif; Contract Pay	74%	83%
Total	100%	100%

Please provide any feedback while we are developing this tool. Click here to provide feedback. (https://forms.gle/9SLhZYSvqr5TRxL56)

Foothill College > Counseling and Matriculation

Limits: Class Status Closed-Limit Exceeded Open-Students May Register Assignment Type Full-Time Certif; Overload Part-Time Certif; Contract Pay Accounting Method Daily Census Independent Study Daily Independent Study Weekly Loaded/no apportionment Open Entry/Exit Positive Attendance Weekly Census



Limits: Class Status Closed-Limit Exceeded Open-Students May Register Assignment Type Full-Time Certif; Overload Part-Time Certif; Contract Pay Accounting Method Daily Census Independent Study Daily Independent Study Weekly Loaded/no apportionment Open Entry/Exit Positive Attendance Weekly Census

Instructional Cost

Assignment Type 2018-19 2019-20 Full-Time Certif; Overload \$85,180 \$73,474 Part-Time Certif; Contract Pay \$1,738

Total \$86,917 \$73,474

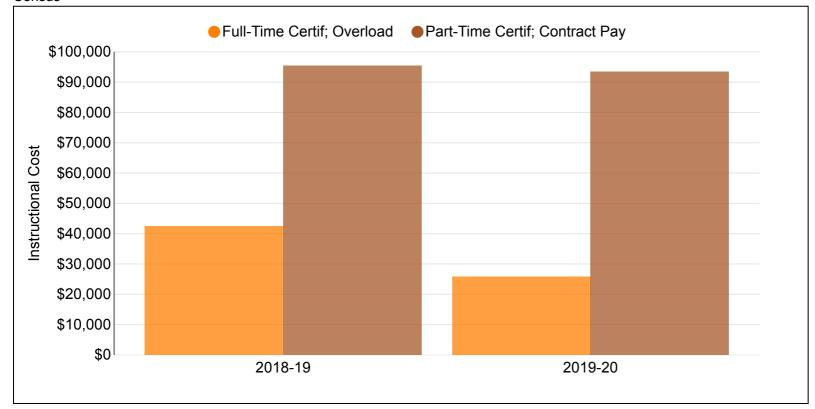
Instructional Cost

Assignment Type 2018-19 2019-20 Full-Time Certif; Overload 98% 100% Part-Time Certif; Contract Pay 2% Total 100% 100%

Please provide any feedback while we are developing this tool. Click here to provide feedback. (https://forms.gle/9SLhZYSvqr5TRxL56)

Language Arts > Engl as Second Lang-FH

Limits: Class Status Closed-Limit Exceeded Open-Students May Register Assignment Type Full-Time Certif; Overload Part-Time Certif; Contract Pay Accounting Method Daily Census Independent Study Daily Independent Study Weekly Loaded/no apportionment Open Entry/Exit Positive Attendance Weekly Census



Limits: Class Status Closed-Limit Exceeded Open-Students May Register Assignment Type Full-Time Certif; Overload Part-Time Certif; Contract Pay Accounting Method Daily Census Independent Study Daily Independent Study Weekly Loaded/no apportionment Open Entry/Exit Positive Attendance Weekly Census

Instructional Cost

Assignment Type	2018-19	2019-20
Full-Time Certif; Overload	\$42,443	\$25,831
Part-Time Certif; Contract Pay	\$95,399	\$93,416
Total	\$137,842	\$119,248

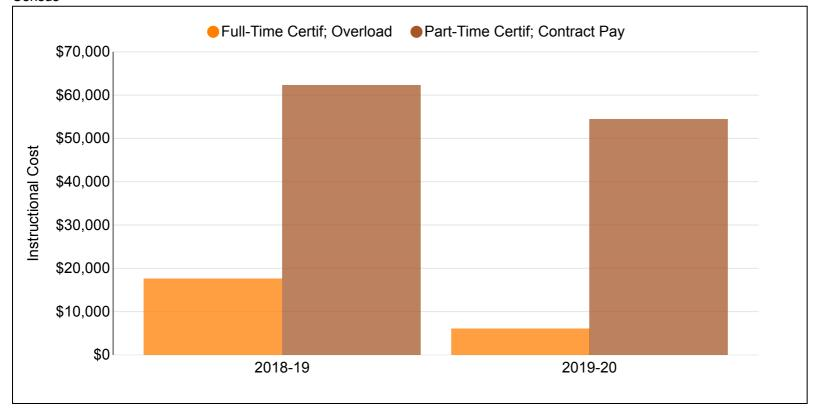
Instructional Cost

Assignment Type	2018-19	2019-20
Full-Time Certif; Overload	31%	22%
Part-Time Certif; Contract Pay	69%	78%
Total	100%	100%

Please provide any feedback while we are developing this tool. Click here to provide feedback. (https://forms.gle/9SLhZYSvqr5TRxL56)

Biological & Health Sciences > Environm Horticult & Design-FH

Limits: Class Status Closed-Limit Exceeded Open-Students May Register Assignment Type Full-Time Certif; Overload Part-Time Certif; Contract Pay Accounting Method Daily Census Independent Study Daily Independent Study Weekly Loaded/no apportionment Open Entry/Exit Positive Attendance Weekly Census



Limits: Class Status Closed-Limit Exceeded Open-Students May Register Assignment Type Full-Time Certif; Overload Part-Time Certif; Contract Pay Accounting Method Daily Census Independent Study Daily Independent Study Weekly Loaded/no apportionment Open Entry/Exit Positive Attendance Weekly Census

Instructional Cost

Assignment Type	2018-19	2019-20
Full-Time Certif; Overload	\$17,571	\$6,058
Part-Time Certif; Contract Pay	\$62,273	\$54,485
Total	\$79,844	\$60,543

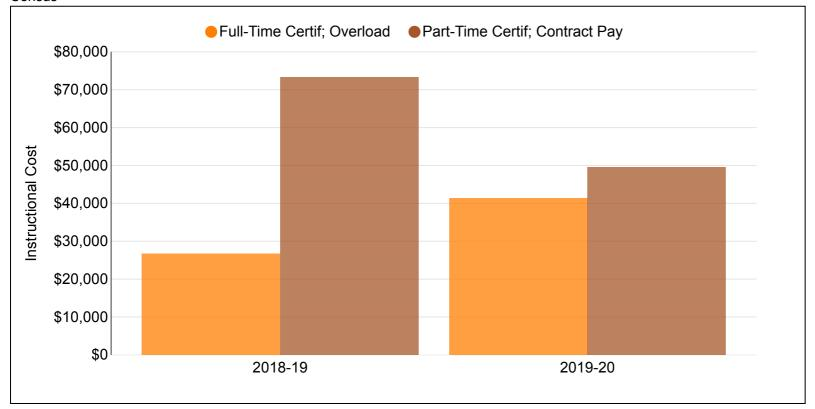
Instructional Cost

Assignment Type	2018-19	2019-20
Full-Time Certif; Overload	22%	10%
Part-Time Certif; Contract Pay	78%	90%
Total	100%	100%

Please provide any feedback while we are developing this tool. Click here to provide feedback. (https://forms.gle/9SLhZYSvqr5TRxL56)

Biological & Health Sciences > Radiologic Technology-FH

Limits: Class Status Closed-Limit Exceeded Open-Students May Register Assignment Type Full-Time Certif; Overload Part-Time Certif; Contract Pay Accounting Method Daily Census Independent Study Daily Independent Study Weekly Loaded/no apportionment Open Entry/Exit Positive Attendance Weekly Census



Limits: Class Status Closed-Limit Exceeded Open-Students May Register Assignment Type Full-Time Certif; Overload Part-Time Certif; Contract Pay Accounting Method Daily Census Independent Study Daily Independent Study Weekly Loaded/no apportionment Open Entry/Exit Positive Attendance Weekly Census

Instructional Cost

Assignment Type	2018-19	2019-20
Full-Time Certif; Overload	\$26,785	\$41,348
Part-Time Certif; Contract Pay	\$73,282	\$49,553
Total	\$100,068	\$90,901

Instructional Cost

Assignment Type	2018-19	2019-20
Full-Time Certif; Overload	27%	45%
Part-Time Certif; Contract Pay	73%	55%
Total	100%	100%

Please provide any feedback while we are developing this tool. Click here to provide feedback. (https://forms.gle/9SLhZYSvqr5TRxL56)