

Spring 2018

FHDA Foundation Board Meeting September 18, 2018

The Food, Housing, and Transportation Security Survey

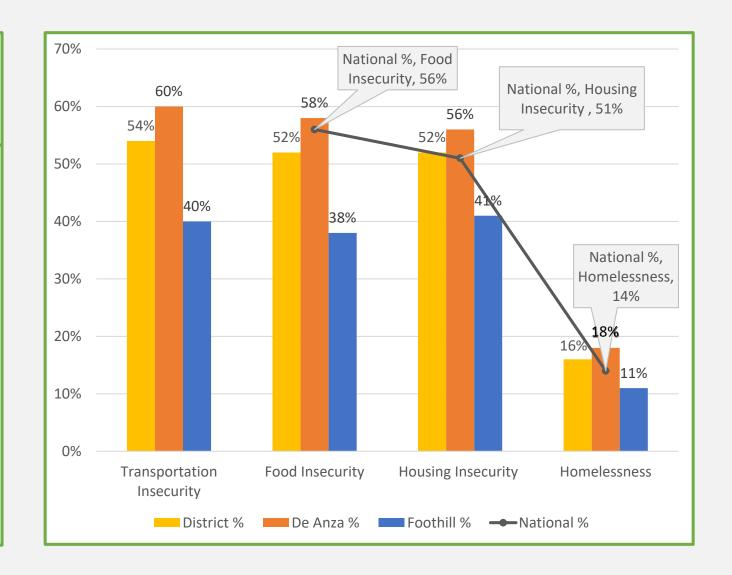
Based on the model established by the Wisconsin HOPE Lab at the University of Wisconsin-Madison

2,021 (11%) De Anza students participated in the survey

781 (7%)Foothill students participated in the survey

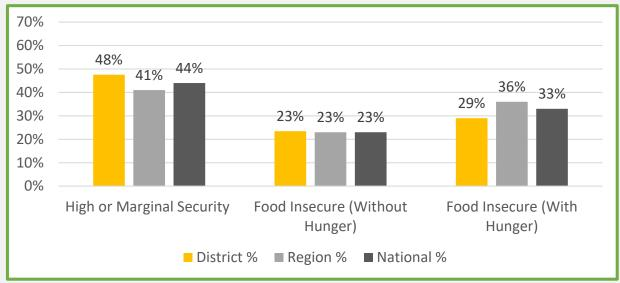
Basic Needs Insecurity Among Respondents

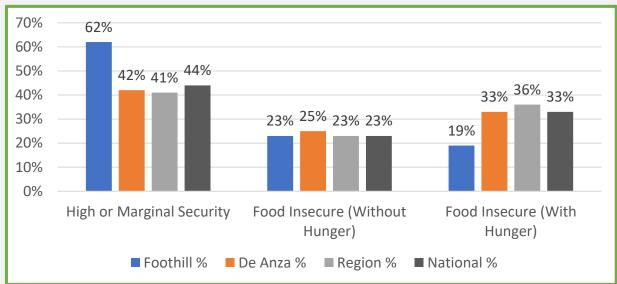
- Rates of insecurity among Foothill-De Anza respondents were high in all four categories
- Basic needs insecurity rates among De Anza respondents often approached or exceeded national and regional rates
- Foothill respondents' insecurity rates often approached or were lower than national and regional rates





Food Insecurity





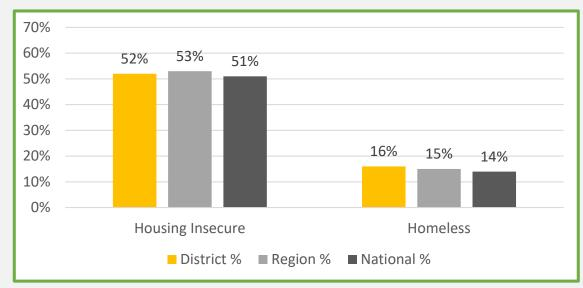
Highest Rates of Affirmative Responses (past 12 months):

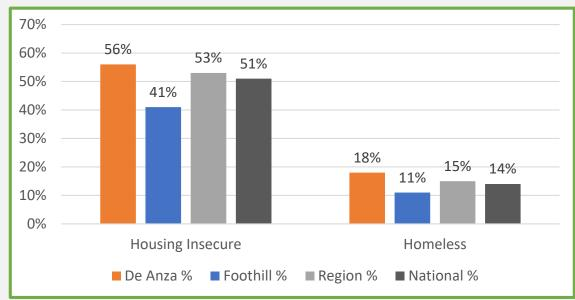
- I couldn't afford to eat balanced meals (58% De Anza; 40% Foothill)
- The food that I bought just didn't last and I didn't have enough money to get more (52% De Anza; 32% Foothill)
- Did you ever cut the size of your meals or skip meals because there wasn't enough money for food? (50% De Anza; 33% Foothill)

^{*} Food Insecurity status was measured using the United States Department of Agriculture (USDA) Six-Item Short Form of the Food Security Survey Module.



Housing Insecurity & Homelessness





Highest Rates of Affirmative Responses to **Housing Insecurity Items** (past 12 months):

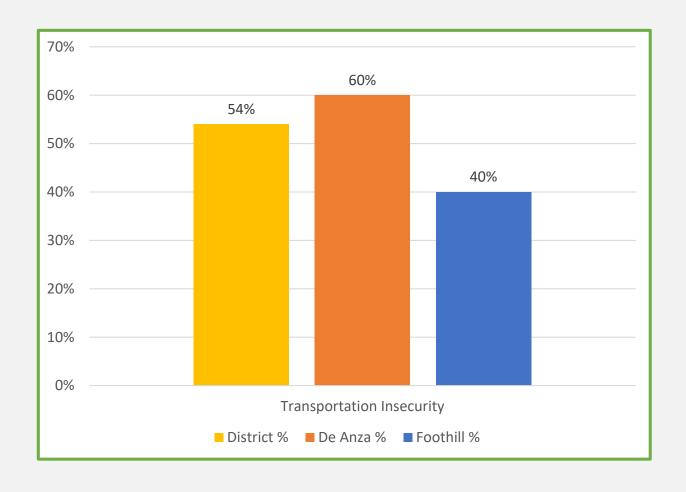
- Doubled up or shared a room (38% De Anza; 26% Foothill)
- Moved in with other people due to financial problems (31% De Anza; 20% Foothill)

Highest Rates of Affirmative Responses to **Homelessness Items** (past 12 months):

- Did not know where you were going to sleep, even for one night (11% De Anza; 9% Foothill)
- Didn't have a home
 (10% De Anza; 5% Foothill)



Transportation Insecurity



Highest Rates of Affirmative Responses (past 12) months):

- Spend two or more hours per day commuting to and from Foothill/De Anza (33% De Anza; 23% Foothill)
- Missed class because of an issue with public transportation (e.g. running late, missed a connection) (32% De Anza; 19% Foothill)
- Had to decide between using money for gas or public transportation to get to work versus to class (28% De Anza; 16% Foothill)



What students said

I used to qualify for free lunch and breakfast at school. This comprised most of my calories for those years... Access to healthy food is a big deal to poor students. -FH

I'm transgender. **LGBT** people like me can have unsupportive families. The three things that kept me going were the Clipper card **VTA** eco pass, cafeteria food, and a friendly community. -DA

I have been
homeless some
months, living out
of my car or couch
surfing. -FH

As students, it's **hard for us to survive** on what little we make from our minimum wage jobs and often it's **discouraging**. -DA

I make too much to qualify for resources, yet I don't make enough at the same time to survive. I live from check to check and it's very stressful, especially as a single mother. -DA

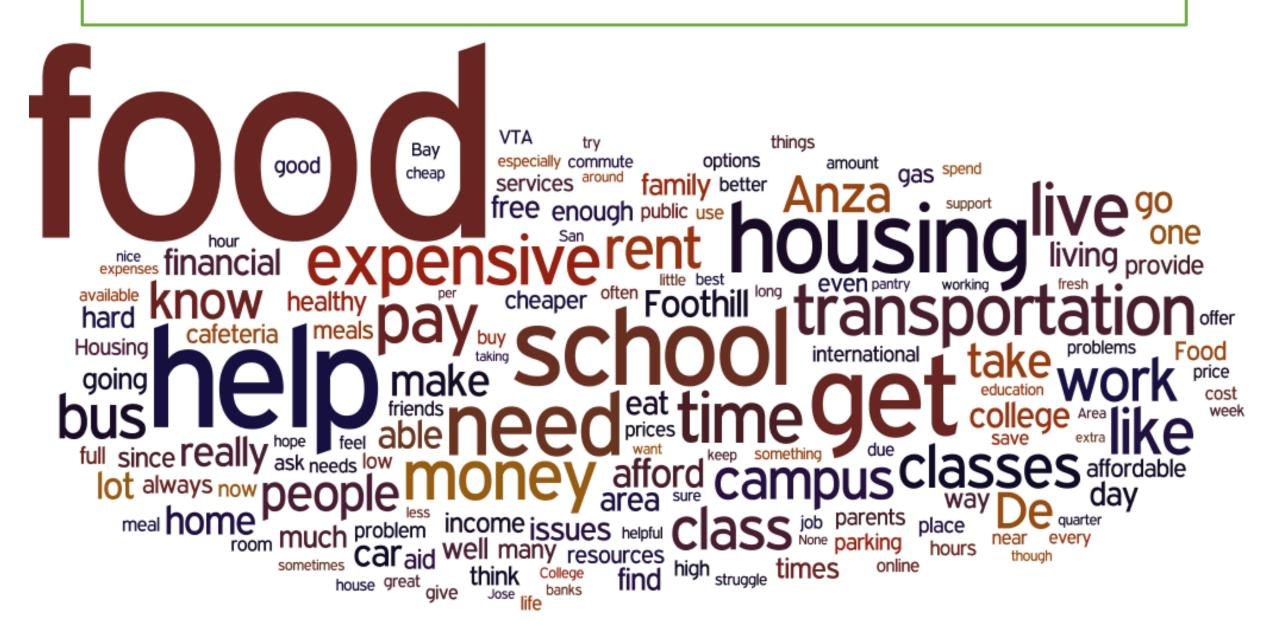
I cannot afford a car so I take


public transport daily.

Currently...sharing an apartment
with 4 others. I survive almost
entirely on cup noodles as it
is cheap. -DA

Rent, utilities, bills, food, it adds up and costs a fortune and by the end of it all you realize you have nothing left and you learn how to stretch a dollar. -FH

Student Feedback Word Cloud





Questions/Comments

Mallory Newell Ola Sabawi DA IRP Foothill and De Anza Institutional Research and Planning Offices

Elaine Kuo Ben Kaliczak FH IRP