# Student Planning Survey Fall 2021 President's Briefing June 7, 2021



## Background

- Spring 2021 students
- Online web survey
- May 17 to June 1, 2021
- Modeled after De Anza's version



#### **Student Respondents**





### **Student Respondents by Ethnicity**

<b>Survey</b>		Spring 202	21
28%	Asian	30%	
4%	Black	4%	
5%	Filipinx	5%	
22%	Latinx	23%	
27%	White	29%	

### **Student Respondents by Division**

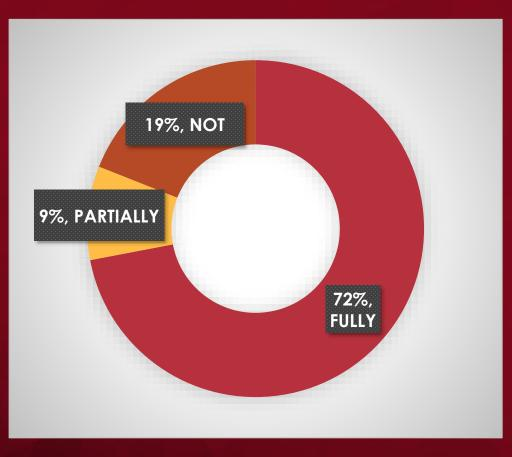
# **Top 3 Division represented (71%)**

# Allied Health BSS

STEM

34%20%17%

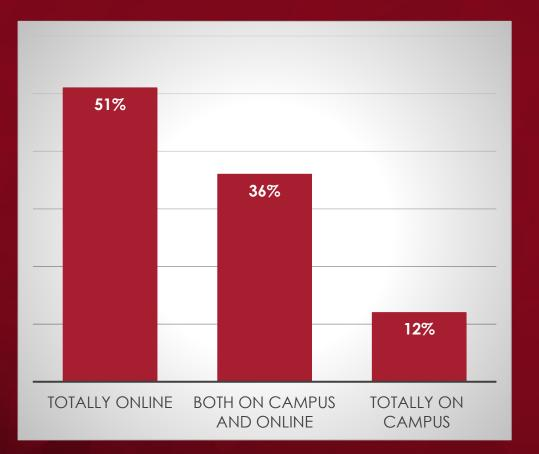




Q: Are you currently vaccinated against COVID-19?

A: Majority of students are partially/fully vaccinated against COVID-19.

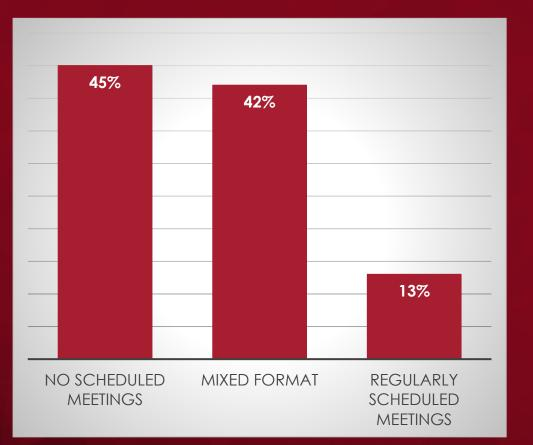




Q: If you were to enroll in fall classes, what format would you prefer?

A: Majority of students prefer online classes.



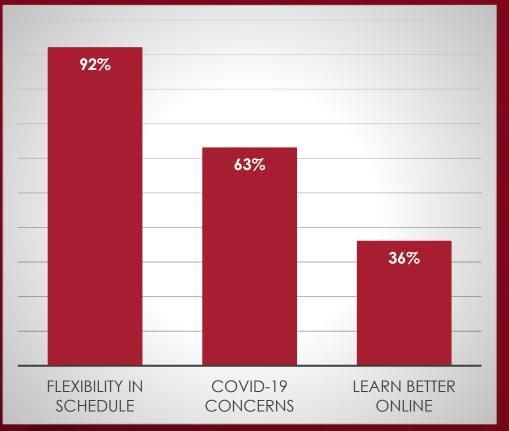


Q: What would be your top preference for the online course format if you were to enroll in online courses in the fall?

A: Majority of students prefer class meetings held asynchronously.

Mixed format: Some class meetings are held in real time (via Zoom) but other meetings and coursework can be completed independently or by viewing recordings.



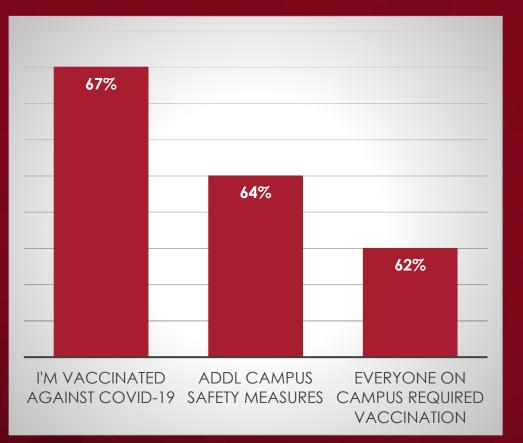


The instructor I like is teaching online=24%; Other=10%

Q: What factors would influence whether you would want to take online classes? Select all that apply.

A: Almost all students indicated flexibility; majority indicated continuing COVID-19 concerns.



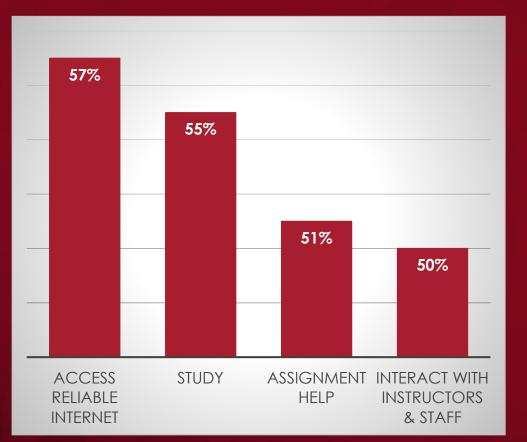


Q: What factors would influence whether you would want to take on campus classes? Select all that apply.

A: Majority indicated they would want to be vaccinated and the college to take additional safety measures.

County, state, and federal health advice=51%; People I live with or in close interaction with are vaccinated=45%; Other=7%





Q: What activities would be <u>very important</u> to do on campus this fall regardless of whether you are taking in person and/or online classes?

A: Over half indicated importance of campus resources—internet and study space

Access/use technology=46%; Meet w/counselors=45%; Check out books/reference materials=40%; Hang out w/other students=26%; Eat/get food=25%; Participate in student clubs=17%



## **Student Perspectives**

- Students prefer online classes
  - Not in local area
  - Work and home demands
  - Transportation (time and cost)
  - Health concerns
  - Flexibility



## **Student Perspectives**

Preference for on campus
Allied health programs

- Labs
- Fine Arts
- Physical Activity
- Learning style/support



## **COVID-19 Perspectives**

- Some students will not be vaccinated
- Some students have concerns
  - Herd immunity
  - Variants/Vaccine efficacy
  - Health issues
  - Discrimination



Elaine Kuo *College Researcher* 

kuoelaine@fhda.edu

649.949.6198

If you have any additional questions or comments please contact me or visit **foothill.edu/program.** 

