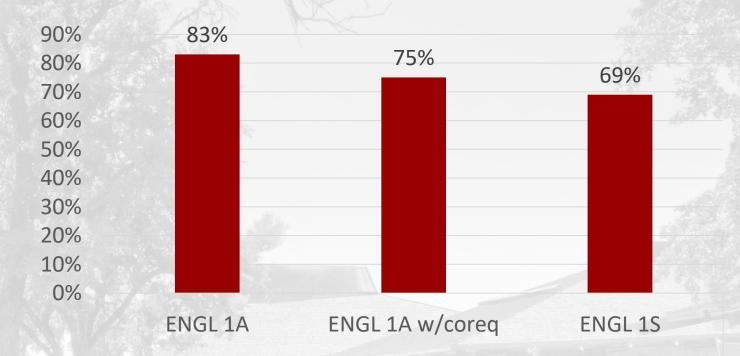
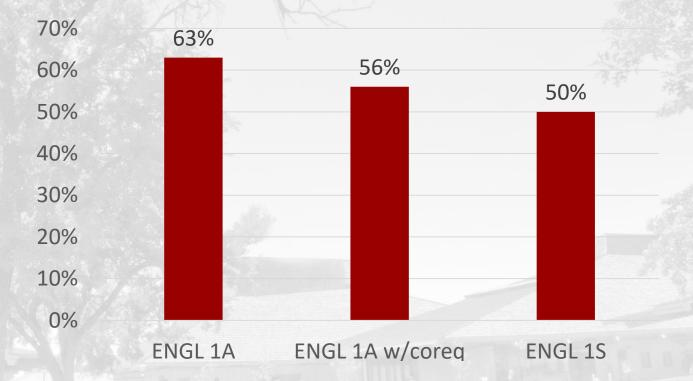
# **AB705 Update for English**

### English throughput by 1st course taken: Highest GPA Band (2.6 or higher)



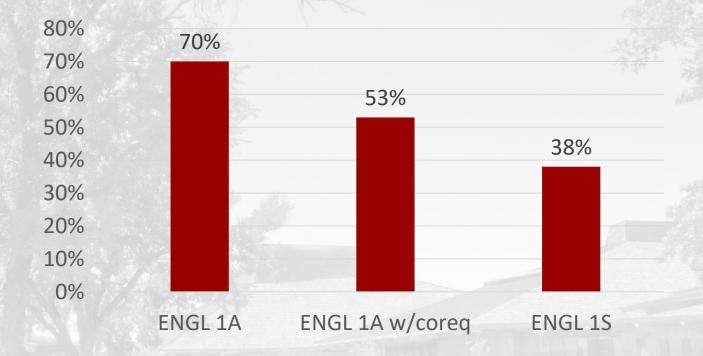
Source: FH IRP. First Foothill ENGL enrollment was between Fall 2019 – Fall 2020. Throughput = passing a transfer-level ENGL course within three primary terms. Students who took ENGL 1A with either the ENGL 246A or NCEN 401A corequisite were included. Students who took ENGL 1A with the ESLL 201A corequisite were excluded from these analyses. ENGL 1A hc = 1305, ENGL 1A w/coreq hc = 219, ENGL 1S hc = 16.

### English throughput by 1st course taken: Middle GPA Band (1.9-2.59)



Source: FH IRP. First Foothill ENGL enrollment was between Fall 2019 – Fall 2020. Throughput = passing a transfer-level ENGL course within three primary terms. Students who took ENGL 1A with either the ENGL 246A or NCEN 401A corequisite were included. Students who took ENGL 1A with the ESLL 201A corequisite were excluded from these analyses. ENGL 1A hc = 161, ENGL 1A w/coreq hc = 220, ENGL 1S hc = 22.

#### English throughput by 1st course taken: Lowest GPA Band (less than 1.9)



Source: FH IRP. First Foothill ENGL enrollment was between Fall 2019 – Fall 2020. Throughput = passing a transfer-level ENGL course within three primary terms. Students who took ENGL 1A with either the ENGL 246A or NCEN 401A corequisite were included. Students who took ENGL 1A with the ESLL 201A corequisite were excluded from these analyses. ENGL 1A hc = 46, ENGL 1A w/coreq hc = 32, ENGL 1S hc = 13.

## Course success rates for Lowest GPA Band (less than 1.9)

Picture is different when you just look at course success – ENGL 1S looks best. What's happening?

| Course          | # of Enrollments | % Passed |
|-----------------|------------------|----------|
| ENGL 1A         | 96               | 47%      |
| ENGL 1A w/coreq | 54               | 46%      |
| ENGL 1S         | 17               | 82%      |

Source: FH IRP. Foothill ENGL enrollments between Fall 2019 – Spring 2021. Students who took ENGL 1A with either the ENGL 246A or NCEN 401A corequisite were included. Students who took ENGL 1A with the ESLL 201A corequisite were excluded from these analyses. Total hc = 92.

#### Students in Lowest GPA Band whose 1<sup>st</sup> course was ENGL 1S

Begin: 13 students enrolled in ENGL 1S

11 students passed ENGL 1S 2 students did not pass and did not re-enroll

5 out

of 13 =

38%

2 students did not enroll in ENGL 1T

4 students did not pass ENGL 1T and did not re-enroll

#### End: 5 students passed ENGL 1T

Source: FH IRP. Students who began with ENGL 1S in F19, W20, or F21. Total hc = 13.