

Fall 2016 Sunnyvale Center: Course Enrollment Profile

November 8, 2016

12345 El Monte Road Los Altos Hills, CA 94022

foothill.edu

L. Ly

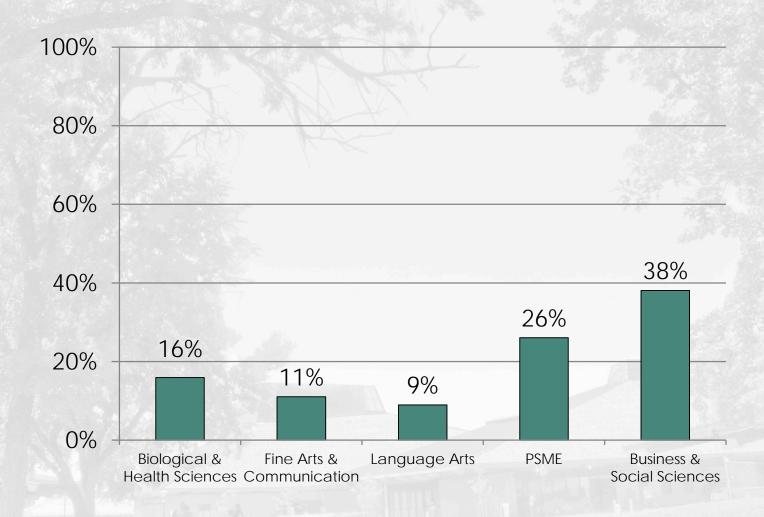


Fall 2016 Sunnyvale Center

- Face-to-face/Hybrid
 - Distinct students = 1,670
 - Enrollments = 1,955

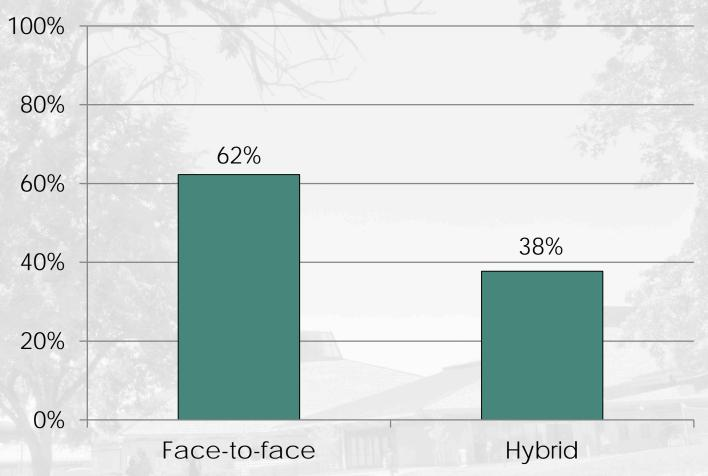


Enrollment by Division





Enrollment by Instructional Method





Instructional Method by Division

	Division		Face-to	Face-to-face		Hybrid		Total	
			Enrollment	Percent	Enrollment	Percent	Enrollment	Percent	
	1BH	Biological & Health Sciences	311	26%	0	0%	311	16%	
	1FA	Fine Arts & Communication	94	8%	122	17%	216	11%	
	1LA	Language Arts	175	14%	0	0%	175	9%	
	1PS	PSME	264	22%	245	33%	509	26%	
	1SS	Business & Social Sciences	373	31%	371	50%	744	38%	
	Total		1,217	100%	738	100%	1,955	100%	

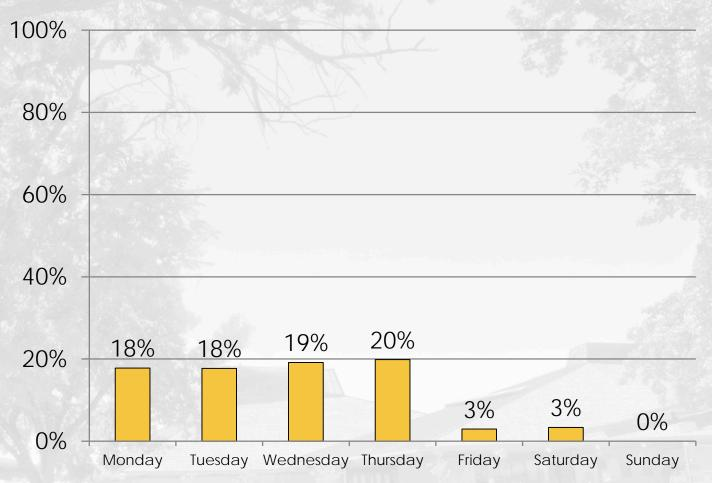


Credit vs. Degree vs. Non-Credit

THE STATE OF	Course Characteristics							
	Basic Skills	Degree Applicable	Transfer Applicable	Occupational Course	Enrollment	Percent		
Credit								
	Yes	No	No	No	65	3%		
	No	No	No	Yes	10	1%		
Subtotal					75	-		
Degree								
	No	Yes	Yes	Yes	467	24%		
	No	Yes	Yes	No	579	30%		
	No	Yes	No	Yes	640	33%		
	No	Yes	No	No	118	6%		
Subtotal					1,804	-		
Non-Credit								
	Yes	No	No	Yes	_ 1	0%		
	Yes	No	No	No	65	3%		
	No	No	No	Yes	10	1%		
Subtotal					76	-		
Grand Total					1,955	100%		

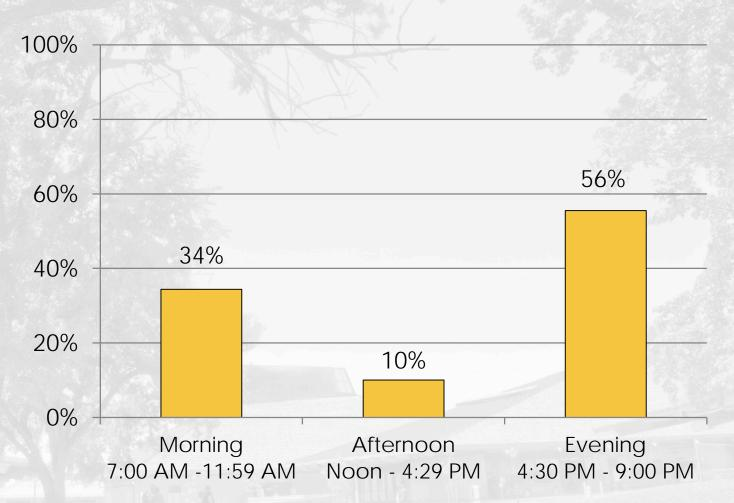


Foot Traffic On Campus: Days of the Week





Foot Traffic On Campus: Times During the Week





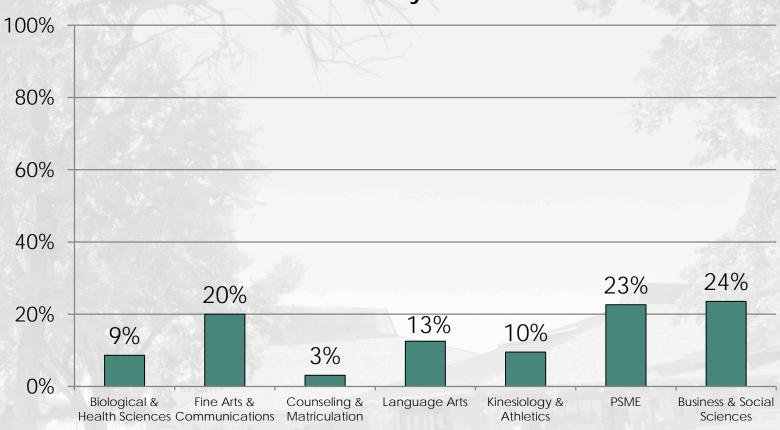
Concurrent Enrollment at Other FHDA Campuses

Sunnyvale Center	Foothill Main	De Anza Main	Off-Campus (FH and/or DA)	Students	Percent
Yes	No	No	No	719	43%
Yes	Yes	No	No	855	51%
Yes	Yes	Yes	No	24	1%
Yes	Yes	Yes	Yes	1	0%
Yes	No	Yes	No	46	3%
Yes	No	Yes	Yes	0	0%
Yes	No	No	Yes	21	1%
Yes	Yes	No	Yes	4	0%
Total		1,670	100%		



Students at Sunnyvale & FH Main: Course Enrollment at FH Main

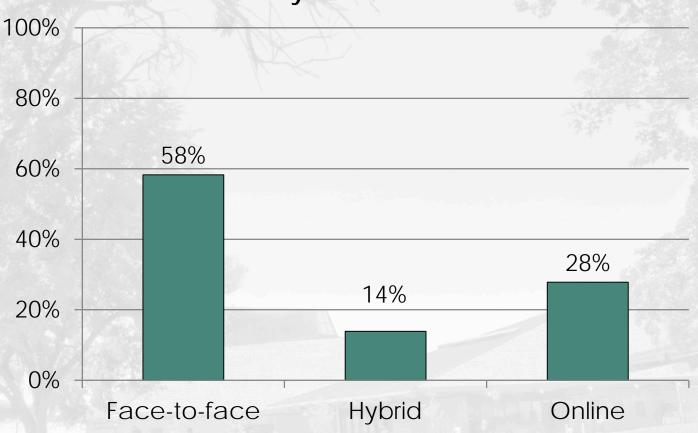
Enrollment by Division





Students at Sunnyvale & FH Main: Course Enrollment at FH Main

Enrollment by Instructional Method





Students at Sunnyvale & FH Main: Course Enrollment at FH Main

Division		Face to	Face	Hybrid Online		Total			
		Enrollment	Percent	Enrollment	Percent	Enrollment	Percent	Enrollment	Percent
1BH	Biological & Health Sciences	102	10%	20	9%	23	5%	145	9%
1FA	Fine Arts & Communications	71	7%	85	36%	180	39%	336	20%
1GU	Counseling & Matriculation	38	4%	0	0%	14	3%	52	3%
1LA	Language Arts	185	19%	0	0%	25	5%	210	13%
1PE	Kinesiology & Athletics	129	13%	1	0%	30	6%	160	10%
1PS	PSME	262	27%	56	24%	62	13%	380	23%
1SS	Business & Social Sciences	191	20%	71	30%	133	28%	395	24%
Total		978	100%	233	100%	467	100%	1,678	100%





12345 El Monte Road Los Altos Hills, CA 94022

foothill.edu



